





# NOTICE OF MEETING

## NORTH CENTRAL LONDON SECTOR JOINT HEALTH OVERVIEW AND SCRUTINY COMMITTEE

Monday 31 October 2011 10:00 a.m. Council Chamber, Enfield Civic Centre, Silver Street, Enfield, Middlesex, EN1 3XA Direct line: 020 8489 2921 E-mail: rob.mack@haringey.gov.uk

Contact: Robert Mack

Councillors: Maureen Braun and Alison Cornelius (L.B.Barnet), Peter Brayshaw and John Bryant (Vice Chair) (L.B.Camden), Alev Cazimoglu and Anne Marie Pearce (L.B.Enfield), (L.B.Enfield), Gideon Bull (Chair) and Dave Winskill (L.B.Haringey), Martin Klute and Alice Perry (L.B.Islington)

Support Officers: Sue Cripps, Shama Sutar-Smith, Robert Mack, Pete Moore and Melissa James

## AGENDA

- 1. WELCOME AND APOLOGIES FOR ABSENCE
- 2. URGENT BUSINESS

## 3. DECLARATIONS OF INTEREST (PAGES 1 - 2)

Members of the Committee are invited to identify any personal or prejudicial interests relevant to items on the agenda. A definition of personal and prejudicial interests is attached.

## 4. MINUTES (PAGES 3 - 10)

To approve the minutes of the meeting of 19 September 2011 (attached).

## 5. NORTH CENTRAL LONDON PRIMARY CARE STRATEGY (PAGES 11 - 102)

To consider the development of a primary care strategy for north central London.

## 6. BARNET, ENFIELD AND HARINGEY CLINICAL STRATEGY (PAGES 103 - 118)

To note the response of the referral of the Barnet, Enfield and Haringey Clinical Strategy to the Secretary of State for Health by Enfield Health Scrutiny Panel.

# 7. STRATEGIC AND QIPP PLAN

To consider the Strategic and QIPP Plan for North Central London. (TO FOLLOW)

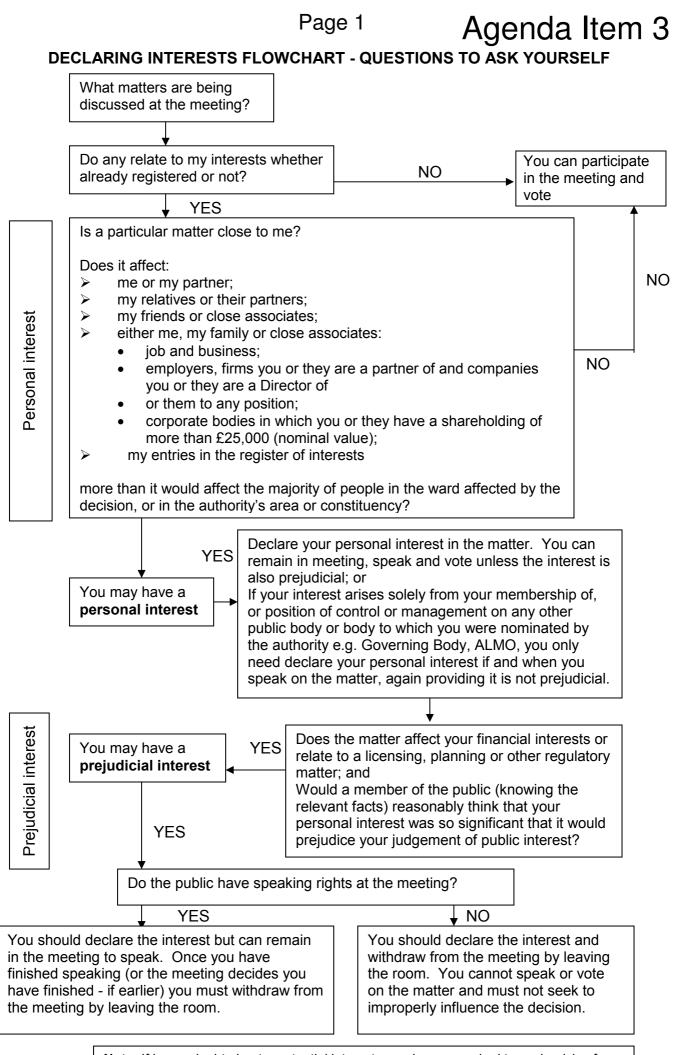
## 8. CANCER MODEL OF CARE (PAGES 119 - 126)

To consider the implementation of the new mode of care and, in particular, the development of integrated cancer systems.

# 9. FUTURE WORK PLAN (PAGES 127 - 128)

To consider the JHOSC's future work plan.

18 October 2011



**Note:** If in any doubt about a potential interest, members are asked to seek advice from Democratic Services in advance of the meeting.

This page is intentionally left blank

North Central London Joint Health Overview and Scrutiny Committee 19 September 2011

Agenda Item 4

Minutes of the meeting of the Joint Health Scrutiny Committee held at the Civic Centre, High Road, Wood Green, N22 8LE on 19 September 2011 at 9.30am.

- Present:Councillors:Councillor Gideon Bull (Chair) (L.B.Haringey), Councillor John Bryant (Vice-Chair) (L.B.Camden), Councillor Alev Cazimoglu (L.B. Enfield), Councillor Alison Cornelius (L.B. Barnet), Councillor Kate Groucutt (L.B.Islington), Councillor Martin Klute (L.B.Islington), Councillor Graham Old (L.B. Barnet), Councillor Anne Marie Pearce (L.B. Enfield), Councillor Barry Rawlings (L.B. Barnet) and Councillor Dave Winskill (L.B.Haringey).
  - **Officers:** Rob Mack (L.B.Haringey), Peter Moore (L.B.Islington), Sue Cripps (L.B. Enfield), Melissa James (L.B. Barnet) and Shama Sutar-Smith (LB Camden)

## 1 <u>WELCOME AND APOLOGIES FOR ABSENCE</u> (Item 1)

Councillor Gideon Bull welcomed everyone to the meeting. Members of the Committee and officers introduced themselves.

Apologies for absence were received from Councillor Maureen Braun (L.B. Barnet), Councillor Peter Brayshaw (L.B. Camden) and Helena Kania (Haringey LINk).

Councillor Graham Old substituted for Councillor Maureen Braun (L.B. Barnet). Councillor Barry Rawlings also represented L.B. Barnet). It was noted that in the event of there being a need for a vote, each borough was entitled to one vote irrespective of the number of representatives that it had present at the meeting in question.

Apologies for lateness were received from Councillor John Bryant (L.B.Camden).

## 2 URGENT BUSINESS (Item 2)

None.

## 3 <u>DECLARATIONS OF INTEREST</u> (Item 3)

Councillor Gideon Bull declared an interest in that he was an employee at Moorfields Eye Hospital but did not consider it to be prejudicial in respect of the items on the agenda.

Councillor Kate Groucutt declared that she was a governor at University College London Hospital but did not consider the interest to be prejudicial in respect of items on the agenda.

Councillor Alison Cornelius declared that she was an Assistant Chaplain at Barnet Hospital but did not consider it to be prejudicial in respect of items on the agenda.

## 4 <u>MINUTES</u> (Item 4)

In respect of the item regarding Out of Hours GP Services – Re-tendering of Contract, Councillor Winskill noted that it had been agreed to circulate the independent auditors report into the financial problems of Camidoc. Martin Machray reported that he had been awaiting a view from the Committee on how the report should be distributed. The Committee requested that the complete report plus summary be circulated to all Members.

## **RESOLVED**:

- 1. That NHS North Central London be requested to circulate the full report and summary of the independent audit report commissioned by Camden PCT into the financial difficulties of Camidoc.
- 2. That the minutes of the meeting of 15 July 2011 be approved.

## 5 <u>TRANSFORMING CHILD AND ADOLESCENT MENTAL HEALTH SERVICES (CAMHS) IN-PATIENT</u> <u>SERVICES FOR YOUNG PEOPLE LIVING IN BARNET, ENFIELD & HARINGEY</u> (Item 5)

## JHOSC - 19 September 2019

Emma Stevenson, Andrew Williams and Claire Wright from NHS North Central London, Maria Kane and Eric Karac from Barnet Enfield and Haringey Mental Health Trust and two young service users of the Northgate Clinic were present for the discussion of this item.

Ms Wright reported that the consultation period had been extended until 2 September. There had been concerns expressed about the fact that the consultation period had included August which it was felt might limit responses due to it being the peak holiday period. However, the consultation with young people that had taken place had proven to be effective. 10 focus groups had taken place with young people and parents. 263 responses had been received on behalf of individuals and 9 on behalf of organisations. This compared with only 80 that had been received at the time of the last meeting of the Committee. The report on the results of the consultation exercise had been submitted to NHS London and would be considered by the NHS North Central London board on 29 September.

Ms Kane reported that the Mental Health Trust (MHT) had been involved in responding to some of the issues that had been raised. In particular, they had further developed the clinical model that the proposals were based upon. Their view was that it was better to provide care in the community than in hospital and modern models of treatment were based on this principle. Mr Karac reported that the model used in the proposed restructuring had been reviewed and, in particular, phase 1 of the transition plan. Views that had been expressed during the consultation process to date had been incorporated and there would now be a single pathway model with service users only requiring a single referral. They would move through the pathway and back into the community when appropriate. There would be a small number of high dependency beds for those who needed them and these would be available for as long as required. There would be intense interventions by community teams available and a menu of different treatments. Community based patients could also join in with groups that would be based at the new unit. Education provision would be integrated into the daily programme. The model was tried, tested and cost effective. Young people had also been involved in helping to develop it. The number of high dependency beds would be subject to periodic review. If it was necessary to find in patient accommodation elsewhere, efforts would made to identify appropriate provision that was local.

It was noted that approximately 35% of expenditure by the Mental Health Trust was for in patient care, amounting to approximately £6 million per year. The budget for Northgate was £1.2 million per year. £650,000 of this would be re-invested in the development of community teams whilst the remainder would be used for QIPP savings. Whilst efficiency savings would be delivered, the main objectives of the proposals were clinical through the implementation of an improved service model.

In response to a question, Mr Karac reported that there were a range of views about the proposals amongst psychiatrists. The two psychiatrists from Northgate were understandably disappointed by the proposal to close it whilst several others based elsewhere were positive about the changes. A number of consultant psychiatrists were now reluctant to refer to Northgate.

It was noted that the reducing the number of beds from 24 to 15 was feasible because under the new arrangements patients would not stay in hospital as long. In addition, Northgate was frequently not full. Intensive community support would significantly reduce the demand for beds. The latest analysis suggested that even 15 beds might prove to be too many. One option that could be used if there was a need for additional beds would be to use Simmons House, which was based in Haringey.

Mr. Machray stated that the full report on the response to the consultation would be shared with members of the Committee. Ms. Wright reported that the Alliance model of care that was being piloted in Enfield appeared to be working. There had only been the need to admit three patients to hospital since the last meeting. However, it was noted that performance figures were only available until the end of March. She stated that the new arrangements were not entirely reliant on Alliance, which only currently operated in Enfield. Other community based measures were being operated in other boroughs. Simmons House represented the successful model of in patient care that the current proposals aimed to emulate. It was accepted that up to date performance figures for the Alliance model needed to be produced. Work was still being undertaken on educational provision, which would be integrated into the care of patients. Assessments would involve the mainstream schools of children and young people concerned. Provision would be dependent on their needs.

# Page 5 JHOSC - 19 September 2019

Members of the Committee were of the view that, based on the figures that were available for overnight bed days, it was not clear yet that demand for beds was going down and, even if they were, whether this was a long term trend. The figures that were available showed fluctuations in demand. They also needed more evidence to reassure them that people were getting better more quickly. It was noted that demand for bed days was not always determined by clinical need alone.

It was noted that referrals to Northgate had been stopped. Due to the long length of stay of patients, this was felt necessary to do this in order to avoid the possibility of their care being interrupted due to the clinic being closed. It would be possible to re-open the unit if necessary. 51% of respondents to the consultation had been in favour of the proposals with 43% against. Amongst service users, there were roughly equal numbers in favour and opposed to the proposals. Mr Karac reported that a report had been drafted that described fully the whole of the patient pathway, including phases 1 and 2.

The Committee received evidence from two service users. The following issues were raised:

- It would be difficult to re-open Northgate. Many of the staff had moved to new jobs elsewhere.
- The focus groups that they had attended involved a lot of questions being asked about the Alliance
  model that operated in Enfield which, as they were from Barnet, had not been relevant to them. The
  largest number of service users came from Barnet so it would have made more sense to pilot the new
  arrangements there.
- If some psychiatrists were reluctant to refer young people to Northgate, this was likely to have an impact on occupancy figures. The reduced number of in patient beds commissioned would lead to greater use of hospitals outside of the area which were more expensive and not as good.
- Some people required longer stays in hospital and could be at risk of relapse if discharged too soon. Problems at home could also make it difficult for some people to recover in the community.
- Some of the questions raised by service users had not been answered during the consultation. They had responded by letter to the consultation and had yet to receive a reply.
- Northgate had recently been refurbished. However, the premises had not been properly secured .
- A number of service users could not cope with mainstream schools. The school on the site addressed the needs of such young people very well and the closure of Northgate threatened its future.

The service users agreed to share their response to the consultation with the JHOSC. Members of the JHOSC were also invited to visit Northgate. It was noted that there were no plans to close the school on the site, which operated as a pupil referral unit.

Ms Stevenson stated that there was a need to ensure consistency in the questions that were asked in the focus groups and this was why not all of the questions would have seemed relevant to respondents from Barnet. Other service users had been satisfied with the engagement process

Ms Kane stated that the refurbishment had been necessary to maintain the high standards required for premises by the Care Quality Commission. No staff had from Northgate had left the Trust's employment yet. Responding to concerns expressed by the Committee that the proposed changes might lead to a greater use of expensive private sector provision, she stated that the Mental Health Trust was committed to working with commissioners to ensure that out of area provision was only used when absolutely necessary. It was noted that the site on which Northgate was located was leased by the Mental Health Trust from Barnet PCT.

Ms Stevenson stated that there were risks associated with delaying implementing the new model. Admissions to Northgate had stopped and therefore alternative provision outside the borough was having to be used. The Committee were of the view that the closing of Northgate had undermined the consultation and pre-empted the decision.

In conclusion, the Committee expressed its concern at the consultation process which they felt had not initially been adequate. The Committee had not yet received full details of the results of the process but noted that there was no evidence of their being overall support amongst service users. They were of the view that the evidence base in favour of the proposed changes was still unclear. In particular, the latest figures performance figures for the Alliance pilot in Enfield and overnight bed days only went to the end of

# Page 6 JHOSC - 19 September 2019

March 2011. The success of the proposals was at least partially dependent on there being a substantial drop in demand for beds and, if this was not achieved, there was likely to be an increase in the need for expensive out of borough placements which would put at risk the savings that were aspired to. The Committee also had not as yet received full details of the care pathway and its phases. The proposals required the de-commissioning of provision before the new service was fully in place and there were therefore potential risks. As yet, the Committee had not received the necessary assurances that these had been fully addressed as part of an effective transition process.

The Committee therefore concluded that it had still not received the evidence necessary for it to be convinced that the new arrangements were in the interests of the local health service.

## **RESOLVED**:

1. That the Chair be requested to write to the NCL Board urging it not to take any final decision on the proposals until all the relevant information required for them to take an informed decision was available, namely:

- Up to date performance figures for the last two quarters on overnight bed days and the effectiveness of the Alliance pilot model in Enfield
- Clarity on the evidence base
- Full details of the consultation programme and response
- Clear details on the transition process and its phases
- 2. That NHS NCL be requested to circulate the full consultation report to Members of the Committee.
- 3. That a visit to Northgate Clinic be arranged for all Members of the Committee.

## 6 <u>QUALITY, INNOVATION, PRODUCTIVITY AND PREVENTION (QIPP) PLAN - PERFORMANCE (Item</u> 6)

Liz Wise from NHS North Central London was present for the discussion of this item.

Ms Wise outlined the current performance figures for the QIPP programme. It was noted that there had been a significant under performance against targets to reduce spending on acute care. It would be difficult to address this through slowing down referrals as patients had a constitutional right to receive treatments within a specific time frame. There were many and varied reasons why QIPP targets for acute services were not on track. GP referrals had increased in one PCT area whilst there had also been pressures from demand for emergency treatment. In addition, there were also issues arising from how some treatments were costed and charged. Analysis was being undertaken on the number of referrals that led to treatment. In some cases, there were charging issues to be resolved concerning how patients were dealt by hospitals after initial referral.

It was noted that efforts had been made to protect staffing levels in contract management and informatics. Consideration was being given to whether there was a need to strengthen officer support for a period of time as staff were currently very stretched in dealing with contracts. The acute portfolio of contracts amounted to over £1 billion. In the short term, consideration was being given to bringing in turnaround specialists.

Patients did not always get to see the right consultant first time and referrals from one consultant to another were quite high across the sector. There were 167 projects that were currently showing green. However, 80 were showing red and total QIPP slippage was currently forecast to be £30 million. The forecasts had been prepared using a worst case scenario. Each borough was now being asked to produce a recovery plan. £10.4 million of the slippage was from the stretch target and £22 million from acute productivity. This included £2 million over performance by UCLH on referrals from Islington. Savings on procedures of limited clinical effectiveness had proven difficult to realise. Expenditure on these was led by referrals and more work was needed with clinicians and the acute trusts. Part of the slippage was due to fact that the measures had been implemented later than planned. There had been some success in addressing the issue of medicines management although more could still be done. It was noted that it was not possible to mandate clinicians to only prescribe certain medicines.

# Page 7 JHOSC - 19 September 2019

overspend on continuing care was currently being looked at as well as Islington PCT's budgetary position. Variations in GP referral rates across the cluster were also being analysed. In particular, referrals from Enfield PCT were 15% higher than elsewhere. 1200 referrals from Enfield had been processed in April and May rather than March and this had compounded the problem.

It was noted that patients still had the right to choose where they wished to be treated and that there were no plans to cut Islington PCT's budget by 12.5%, as had been suggested. Although it was proving very difficult to balance to books, failing to do so by the end of the financial year was not an option.

## **RESOLVED**:

That the update on the performance of QIPP Plan be noted.

## 7. <u>SAFE AND SUSTAINABLE – REVIEW OF CHILDREN'S CONGENITAL HEART SERVICES IN</u> ENGLAND (Item 7)

Simon Williams and Peter Kohn from the NHS London Specialised Commissioning Group was present for the discussion of this item.

Simon Williams outlined the work that had been undertaken to reconfigure congenital heart services in England. The aim of the review had been to ensure:

- Better diagnosis and follow-up care closer to patients' homes
- Fewer deaths and complications following the surgery
- Shorter waiting times for surgery
- Better trained surgeons
- Excellent care for all children with no postcode lottery.

A number of different options had been developed and consulted upon. The intention was that every centre chosen would have two full time surgeons and a throughput of around 500 – 600 procedures per year. In addition, it was intended that no centre would be more than four hours away from any patient by whichever mode of transport was the slowest.

Two centres were proposed for London. These were at GOSH and Evelina (Guys). This entailed services at the Royal Brompton/Harefield being discontinued. The forecasted number of procedures that would be undertaken in London was approximately 1250 per year. The minimum level that was required was 400 per unit per year and the ideal number 600. GOSH currently undertook over 500 per year. If three centres were maintained in London, the remainder would be split between Evelina and Royal Brompton. The numbers involved would mean that they were both beneath the threshold of 400. The intention was to increase work loads to ensure critical mass and, through this, improve outcomes, recruitment and retention of skilled clinicians and service development. A three centre model would not provide enough patients for all of the centres and result in an uneven distribution. In addition, the catchment areas would need to increased. However, the consultation had not finished and people were entitled to express a view contrary to this.

Concerns had been expressed that the discontinuation of services at the Royal Brompton might threaten the viability of other paediatric services there due to the absence of a paediatric intensive care unit. These services were children's respiratory services, including cystic fibrosis services and asthma. An independent review had been undertaken on this issues and had concluded that the services in question would remain viable. There were no significant concerns regarding the continuing viability of some other paediatric services at hospitals where it was proposed to discontinue surgery.

Ipsos Mori had undertaken a consultation exercise which had generated 70,000 responses. Strong support for two centres in London was expressed with only 12% against. There was some support for 3 centres for London as well as some for only 1. GOSH and Evelina were the two hospitals that were most strongly supported but there was a lot of support for all the units across the country. The Royal Brompton had been the 10<sup>th</sup>. best supported.

The Royal Brompton was mounting a legal challenge to the proposals through the judicial review process

# Page 8 JHOSC - 19 September 2019

and the verdict of this would be given in October. The expectation was nevertheless that the new configuration would become operational in April 2013.

It was noted that work was still continuing on the catchment areas for each hospital. Many hospitals had outreach services in other hospitals, including GOSH at Peterborough. However, patient choice had to be respected and many undertook considerable research before deciding which hospital to choose. The setting up of a single network of care for London was currently being considered by the Specialised Commissioning Group. Any changes to configurations within London were unlikely to have a significant affect on travelling times but it was likely to make a difference elsewhere.

Mr Williams stated that it was not expected that the changes would yield major improvements across the board. However, it was hoped to improve outcomes for cases where survival rates were currently very low. The longer term outcomes aspired to were concerned with a range of quality measures and not just mortality rates. Each of the units chosen would have 4 surgeons working together and undertaking approximately 125 operations per year. Services would be available 7 days per week. Some hospitals currently only had 2 consultants.

The Committee expressed their support for there being two centres for London and the two locations – GOSH and Evelina - that were proposed. However, they were mindful of the possible long term effects of the loss of services from some providers on their future viability and of the view that measures should be taken to minimise the impact of this. They were nevertheless supportive of the direction of travel and the development of more integrated patient pathways following surgery.

## **RESOLVED**:

- 1. That the Chair be requested to write to the Specialised Commissioning Group with the Committee's views, as outlined above, in response to the consultation.
- 2. That copies of the health impact assessment and of the independent report reviewing if children's heart services and respiratory services could continue to be delivered safely at the Royal Brompton Hospital in the absence of an on-site paediatric intensive care unit be circulated to all Members of the Committee and

## 8 <u>HEART FAILURE COMMUNITY CLINIC – PILOT (Item 8)</u>

Caroline Cook and Dr Neel Gupta from North Central London Cardiovascular and Stroke Network were present for the discussion of this item and gave a presentation on the setting up of a pilot project to deliver a community based multi disciplinary integrated service in South Camden. This would be extended to the remainder of the cluster if successful.

Services were currently disjointed and there was often duplication of work. It was hoped that the new service would provide seamless care. The new model was based on NICE guidelines and was hoped to facilitate earlier diagnosis. All the necessary tests could be undertaken on the same day during one visit with a treatment plan sent to the GP, also on the same day. The specific venue for the location clinic had yet to be identified.

It was noted that there were a large number of people with heart failure who were not diagnosed. Although age was probably the most significant factor, the were a number of other risk factors including hypertension, diabetes, smoking and high cholesterol. Some communities had a slightly higher susceptibility, including the African Caribbean and South Asian communities. Diagnosis could be undertaken by blood test. However, increasing the percentage of those diagnosed was only one part of improving services. There was also a need to provide better care for those who were diagnosed.

In terms of location, various options were being explored. It was suggested that Stevenson House would be appropriate. It was noted that it was not clear where the service should best be located organisationally – whether in the acute or community sector. One option would be for it to be managed under a free standing n umbrella organisation.

# Page 9 JHOSC - 19 September 2019

It was noted that work was being undertaken by public health officers in NCL to address the low level of diagnosis and that they were also undertaking work on addressing low diagnosis rates for hypertension. One particular challenge that needed to be addressed as part of this was the transient population in many areas of the cluster.

## **RESOLVED**:

- 1. That the pilot project be welcomed.
- 2. That the option of managing the service through the establishment of an umbrella organisation be supported.
- 3. That concern be expressed at the high numbers of undiagnosed patients in the community.

## 9 MEDICINES MANAGEMENT (Item 9)

The Committee noted the response received from the Secretary of State to the Committee's earlier letter regarding drug tariffs.

## 10 BARNET, ENFIELD AND HARINGEY CLINICAL STRATEGY

Members from Enfield expressed their disappointment at recent decision by the Secretary of State in response to the referral by Enfield's Health Overview and Scrutiny Committee. The Council was now considering its options. The Secretary of State had nevertheless acknowledged that not all of the infrastructure required for the changes outlined in the strategy was in place. Enfield Council was of the view that primary care in Enfield was significantly underfunded and were looking for support from the JHOSC in pursuing this issue with the Secretary of State. Without the necessary investment in primary care, the over reliance on acute care could not be addressed successfully. The 15% increase in GP referrals from Enfield bore this out. They were also of the view that any money from the sale of land at Chase Farm should be re-invested in the infrastructure.

## **RESOLVED**:

That the issue of Barnet, Enfield and Haringey Clinical Strategy be placed on the agenda for the next meeting of the Committee.

## 11 DATES AND VENUES OF NEXT MEETINGS (Item 10)

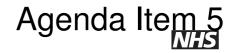
- Monday 31 October Enfield
- Monday 5 December Barnet
- Monday 16 January Camden
- Monday 27 February Islington

#### FINISH:

The meeting closed at 13:30 pm.

## CHAIR:

This page is intentionally left blank



NHS NORTH CENTRAL LONDON	<b>BOROUGHS</b> [delete any that aren't relevant]: BARNET, CAMDEN, ENFIELD, HARINGEY, ISLINGTON <b>WARDS:</b> ALL

**REPORT TITLE**: Report on the development of NHS North Central London's Primary Care Strategy

## **REPORT OF**:

Tony Hoolaghan Associate Director Primary Care NHS North Central London

#### FOR SUBMISSION TO:

North Central London Joint Health Overview & Scrutiny Committee

DATE: 31/10/11

## SUMMARY OF REPORT:

The report tells the story of the identified need for a NHS NCL primary care strategy, the purpose of the strategy and the initial work which has taken place to begin the process to develop, and finally implement the strategy.

The report gives an update on the work which has taken place, thus far, to evaluate, analysis and assess the level and quality of primary care services across the five NCL boroughs, concluding with possible recommendations for a primary care strategy from this work.

Please see Appendix A for an overview of what patients and the public can expect from primary care services.

CONTACT OFFICER: Elizabeth Stimson Senior Communications and Engagement Officer NHS North Central London

**RECOMMENDATIONS:** The Committee is asked to comment on the report and update

To note as part of the overall primary care item questions on Out of Hours process and CAMIDOC can be raised.

Tony Hoolaghan Associate Director Primary care

Report to Joint Health Overview & Scrutiny Committee

DATE: 31/10/11

This page is intentionally left blank

# Interim Report

# **Development of NCL Primary Care Strategy**

7<sup>th</sup> October 2011

## 1. Introduction

This report sets out the background work currently undertaken to develop a draft Primary Care Strategy for North Central London. This work is at an early stage and is presented to involve the JOSC early in this important work.

The purpose of the Primary Care Strategy is to further improve quality, capability and productivity in Primary Care and to create capacity within Primary Care through transformational change. This will be through the joint development of borough plans to implement the **Primary Care Strategy for North Central London**. The strategy will underpin the subsequent development of our 5 borough-based primary care plans by defining the medium/long term goals, priorities, principles, investment criteria and performance expectations. It will be a strategic shift from the previous premises-led to a quality-led agenda and will focus on:

- Promoting health, well being and illness prevention
- Addressing health inequalities
- Further improving the quality of primary care services, particularly in General Practice, to enhance the patient experience with better outcomes

The combined strategy and plans will determine how NHS North Central London and the successor organisations will invest in primary care in each of the 5 Boroughs over the coming years.

This is an interim report that identifies the emerging themes to date. The emerging themes are being discussed with provider groups (e.g. GPs, Dentists, Optometrists, Pharmacists and other providers), NCL boroughteams and stakeholder groups (including LiNKs and Joint OSC) and will help inform the development of the strategy.

## 2. Programme of Work

The following activities were set out for the initial 4 weeks:

## 2.1 Desktop research

- Reading existing documents provided by NCL
- Creating the macro picture by starting the first draft of the NCL Primary Care Strategy document
- Compare/contrast/challenge the 5 PCT Borough strategies to inform the "Synopsis and Analysis".

## 2.2 Stakeholder engagement

We agreed to run Borough-based workshops to include GPs, Dentists, Optometrists, Community Pharmacists and LiNK representatives at which the strategic questions will be posed to the attendees.

We are talking to local stakeholders prior to wider engagement at the borough level.

## 3. "Starter for 10 NHS North Central London case for a Primary Care Strategy"

This document, written by Dr Douglas Russell, followed an introductory discussion at the Senior Leadership Team on 9<sup>th</sup> July 2011. He undertook to produce a very basic "starter for 10" document around which to frame a further discussion about the need to develop a primary care strategy. He sets out the argument for the definition and measurement of both

activity and quality prior to engaging in a developmental programme with primary care contractors.

Universal, accessible high quality general practice supported by well developed primary care teams integrated with social care and third sector is likely to be more capable of addressing the QIPP challenge than our current landscape.

We need to engage the clinical leadership with a new vision of a transformed supported developed high quality GP and primary care landscape across the whole sector attracting and retaining the highest quality staff, both clinical and support.

We need to be clear about what we mean by quality. The "Darzi" definition is still useful – with the 3 domains of Safety, Effectiveness and Experience, all predicated on cost.

There are a set of core documents published that fill out a lot of background detail and evidence of the vision of what we would like to achieve over the next 5 years, from sources such as the RCGP, Kings Fund, Information Centre, Primary Care Commissioning.

Access is one dimension of care quality for the acutely ill but as important if not more so to patients with long term conditions is continuity.

Kings Fund report on improving quality in general practice is a key resource document. We should not simply measure process but also consider structure process and outcomes (Donabedian).

At the heart of the clinical contact is the consultation, with consultation skills, communication skills, diagnostic skills, skills in interventions such as high quality prescribing and appropriate and timely referral, team work, handovers, risk reduction, and clinical governance all important components of quality that are more difficult to measure.

Most difficult of all is one of the most vital – care and compassion. This starts from a sense of vocation but needs nurtured by a culture of professionalism and continuing professional development and support, peer comparison and personal reflection.

As a starting point we need data on what we currently have with benchmarking on matters such as have appeared on a number of "dashboards" – but these need to be developmental and implemented with collaboration of GP leaders and not used as a blunt managerial "stick" alone.

## 4. North Central London Primary Care Strategy – Facts and figures, findings to date

There are a total of 258 general practices with registered patients, excluding the 3 GP Led Health Centres where there are no lists.

Number of practices, by list size, by Borough, at July 2011 (January 2010 figures in brackets).

List size	Barnet	Camden	Enfield	Haringey	Islington	Totals
< 2,000	9	2	4	7	2	24
	(10)	(4)	(6))	(7))	(4)	(31)
2-5,000	27	19	35	28	14	123
	(29)	(19)	(36)	(31)	(15)	(130)
5-10,000	23	9	16	12	17	77

	(21)	(13)	(16)	(14)	(15)	(79)
>10,000	9	9	5	7	4	34
	(9)	(5)	(5)	(6)	(4)	(29)
Number of practices	68	39	60	54	37	258
	(69)	(41)	(63)	(58)	(38)	(269)
Total registered	373,715	251,016	299,119	272,236	217,000	1,413,086
patients	(366,367)	(235,187)	(292,819)	(280,887)	(198,993)	(1,374,253)
Patients % change	+2.0%	+6.7%	+2.2%	-3.2%	+9.1%	+2.8%

The average number of **patients per practice** varies from under 5,000 in Enfield to almost 6,500 in Camden:

July 2011	Barnet	Camden	Enfield	Haringey	Islington	Total
Ave. registered patients per practice	5,496	6,436	4,985	5,041	5,865	5,477

A more detailed analysis shows the varying number of **patients registered by size of practice**:

Number of patients by Practice	Barnet	Camden	Enfield	Haringey	Islington	Totals
Size at 1st July 2011						
Practices <2,000	16,148	4,541	6,878	8,424	3,959	39,950
% of registered patients	4%	2%	2%	3%	2%	3%
Practices 2,000-5,000						
% of registered patients	89,126	63,356	121,098	87,331	44,714	405,625
	24%	25%	40%	32%	21%	29%
Cumulative	28%	27%	43%	35%	22%	32%
Practices 5,000-10,000	158,129	68,078	112,386	82,142	120,588	541,323
% of registered patients	42%	27%	38%	30%	56%	38%
Cumulative	70%	54%	80%	65%	78%	70%
Practices >10,000	110,312	115,041	58,757	94,339	47,739	426,188
% of registered patients	30%	46%	20%	35%	22%	30%
Cumulative	100%	100%	100%	100%	100%	100%
Total registered patients	373,715	251,016	299,119	272,236	217,000	1,413,086

## From the above analysis we can see that:

- Just less than 40,000 patients (ie 3%) in NCL are registered in practices below 2,000 patients, with the largest number (16,000) in Barnet (but still only 4% of Barnet total)
- 43% of Enfield patients are registered in practices with less than 5,000
- In Islington the comparable figure is only 22%
- In Camden 46% of patients are registered in the largest practices of over 10,000, compared with the NCL average of 30%.

## General Practices (with lists) by type of contract

	Barnet	Camden	Enfield	Haringey	Islington	Total
GMS	26	20	28	23	35	132
PMS	42	16	31	30	2	121
APMS	0	3	1	1	0	5
Totals	68	39	60	54	37	258

2010/11	Camden	Haringey	London Ave	NCL Ave	Enfield	Barnet	Islington
Cost per Astro PU	£21.94	£22.06	£23.40	£24.15	£25.33	£25.47	£25.93

## GP prescribing costs per weighted average list size (Rank order)

## Overall QOF Scores by Borough PCT 2009/10 (2010/11 figures awaited)

Borough	Number	Exception	PCT Ave		Numbe	er of Pra	cticesby	overall	QOF score:	s 2009/10	
PCT	Practices	Reporting		<50%	50-80%	80-90%	90-92.3	92.4	92.4-93.6	93.7	>93.7
Barnet	68	4.49%	93.9%	0	1	6	9	London	6	England	46
								Ave.	9%	Ave	68%
Camden	40	5.76%	92.1%	1	1	5	3		7		23
									18%		58%
Enfield	63	4.19%	90.9%	0	5	14	10		9		25
									14%		40%
Haringey	52	5.33%	90.8%	1	3	11	7		6		24
									12%		46%
Islington	38	6.16%	93.9%	1	0	4	1		3		29
									8%		76%
London		5.13%									
England		5.41%									
	261			3	10	40	30		31		147
	% of Practices by band 1% 4% 15% 11% 12% 56							56%			

• 68% of NCL practices score above London average and 56% above England average

• Barnet, Camden and Islington are the highest scores, with Enfield and Haringey lowest

• Islington have very high exception reporting, with Barnet and Enfield both very low.

## MORI Patient Survey March 2011 – Overall Satisfaction Levels by Borough PCT

MORI 2010/2011 Scores	Satisfaction with care received	Recommending a GP surgery to someone moved into area
Results England as a		
whole	<b>89.00</b> %	84.00%
London SHA	85.00%	77.00%
Barnet	85.00%	80.00%
Camden	83.00%	79.00%
Enfield	85.00%	77.00%
Haringey	81.00%	74.00%
Islington	85.00%	79.00%

• On the two overall satisfaction questions, none of the Boroughs achieves the England average, but Barnet, Enfield and Islington all equal or better the London average.

• Haringey fail to achieve the London average on both questions.

April 2011	Barnet	Camden	Enfield	Haringey	Islington	Total
Dental	70	42	44	51	23	230
Practices						
Optometrists	88	77	72	33	53	323
Pharmacies	71	65	61	56	46	299

## Other independent contractors - Dental, Pharmacy and Optometry at April 2011

There is more data available on contractors in each borough, but it is not in a standard format to enable comparisons to be drawn.

# 5. NCL Primary Care Strategy – Emerging Themes

	Themes
Previous/existing strategies	<ul> <li>There is a common theme that 5 years ago most strategies were looking to develop care pathways based on hub and spoke models. Healthcare for London led to most plans being repackaged as "Polysystems" including new build locality centres. Over the past year, without any new build financing, plans have been modified to take account of the original hub and spoke model plus any polysystem developments that were approved.</li> <li>Undoubtedly, the strategic focus and planning over the past 5 years has been premises-led.</li> <li>However, despite extensive planning, implementation has been slow. Strategically the picture across NCL has not changed dramatically.</li> <li>In Barnet, and Haringey there were detailed plans to reduce the number of practices substantially. But these plans generally did not have the support of GPs and were not implemented.</li> <li>Enfield GPs had agreed to reducing practice numbers by relocations into new premises, but became disillusioned when this was not fully implemented</li> <li>Camden and Islington seem to have had most impact by focusing on implementing their local plans, irrespective of external drivers.</li> <li>At its best, Practice Based Commissioning has tended to focus on pathway redesign and has delivered improvements in some areas, but it has been variable across NCL.</li> </ul>
Quality of service and care	<ul> <li>How we really measure true quality?</li> <li>"Quality is complex and multidimensional. No single group of indicators is likely to capture all perspectives on, or all dimensions of, quality in general practice" (Improving the quality of care in general practice The King's Fund March 2011)</li> <li>We currently have Balanced Scorecards (5 different), QOF (generally good), MORI Survey (not so good) and Prescribing Data. We will be implementing the London-wide GP Outcomes Framework from April 2012.</li> <li>Anecdotally we know that there are issues in all boroughs and some more so than others</li> <li>Access is a proxy indicator for outcomes</li> </ul>
Data	Data rich, information poor. Data sets are often incomplete, inconclusive, different form, different content, hard to find, locally

	<ul> <li>specific or non-existent.</li> <li>We need both hard and soft data.</li> <li>Islington Public Health Informatics team currently produce disease profiles by practice and have the ability, but not the capacity, to extend across all practices in NCL.</li> </ul>
Premises	There is variability in the quality of the premises across North     Central London
IT	<ul> <li>There are 4 dimensions to the lack of standardisation in IT systems:</li> <li>Practices across NCL using different systems and suppliers</li> <li>Practices within a Borough using different systems and suppliers</li> <li>Practice systems not able to communicate with Community Services systems (Usually RIO)</li> <li>The extent to which practices are (un)able to communicate with Acute and Mental Health provider systems</li> </ul>
GP Productivity	<ul> <li>How we really measure productivity?</li> <li>Need to be able to measure productivity in General Practice.</li> <li>Value = outcomes/cost</li> <li>"2006/07 UK General Practice Workload Survey" is the most recent definitive study</li> <li>See "Improving the quality of care in general practice" (King's Fund March 2011) for links between Quality and Productivity</li> </ul>

# 6. Summary

The facts and figures and the emerging themes will be discussed with stakeholders and an underpinning strategy will be developed through this discussion.

This page is intentionally left blank

# The future landscape of Primary Care

## A patient's view of primary care in North Central London in the Boroughs of Barnet, Enfield, Haringey, Camden and Islington in the year 20xx.

# I've just moved into the area and I'd like to find out about what's available to me from the local NHS.

Welcome to North Central London from the primary care part of the NHS. Firstly, we want to get you registered as a patient in our area. We make it as easy as possible. You may already have had an information pack from your estate agent or letting landlord, but if not just call in at any of our NHS-signed premises – Doctors, Pharmacies or Clinics - or at your local council office. You'll need to bring with you a proof of your identity and of your new address and we'll get you signed up straight away. It will then take a few days for us to complete your registration and to send you full details of what we can offer you. This will include:

- Names and addresses and full information about local general practices who are ready, willing and able to offer you registration. You can then choose the one that best meets your personal lifestyle preferences. Be assured that the quality of care is uniformly high at all of our practices, and that the differences in location, premises, size, languages and gender are the criteria by which we want you to choose, according to what suits you. Some patients prefer a small practice where they will know, and be known by, all the staff. Sometimes this means that they may have to go to another nearby practice for care that cannot be safely delivered in a small practice. Other patients prefer a larger "one stop" centre where they may not know all the staff but a wider range of services will be available. It's your choice!
- An invitation to book a new patient health check at the practice of your choice. We want to ensure that the practice get to know about you so that they can offer you a total health service. This invitation will also be extended to your family members if you are also registering them.
- A list of pharmacies in your area, with opening times and additional services. Do note that our pharmacists are able to offer you advice and a wide range of services which could save you having to go to your doctor.
- An information pack on the full range of services we can offer and how to access them, for example, dentistry and optometry. Also it will explain how to find your way through the local NHS when you need us urgently. We offer a range of urgent care and the Hospital A&E Department is reserved for the most serious cases. Most urgent care can be delivered by your doctor or pharmacist. If you're not sure you can always phone us (see attached details) and we'll signpost you to the most appropriate care centre. Do be aware that if you do go straight to the Hospital A&E, they may re-direct you back to your local primary care service for the type of care that you need.

## So, as a new patient, what can I expect from my general practice?

Firstly, we can assure you that the premises will be fit for purpose, irrespective of the age and type of building. We have a mix of new and old, large and small, buildings but they are all clean, bright, and tidy and will display only current relevant information about our services. The building will be accessible for all, including the disabled, and will conform to all health and safety and requirements and be a safe environment. There will be a comfortable waiting area and all of our practices are child friendly, understanding the needs of both parents and children, at what may be a stressful time.

All consulting and treatment rooms will be appropriate for their use, and there will be decent WC facilities should you need them.

The practice opening hours will be published and they will offer you a choice of pre-booked appointments or, if you are prepared to wait, a walk-in service. From the information we sent you, you will already be aware of your choice of clinician, including gender and language preferences.

On arrival, the practice reception staff will be welcoming and will offer you a confidential check-in process. As a new patient, you will be introduced to our health advisory service, either face to face or virtually, to guide you through the things that you may find useful including:

- How to get your personal health profile
- Self care and lifestyle advice
- Exercise on prescription
- Housing, benefits, employment, healthy foods and cookery advice
- Specialist advice on drugs and alcohol abuse
- Details of how to access all our services

Your practice health care team will view you as a member of the local health community and will provide you with public health information about disease patterns, likelihood and symptoms. We know the expected patterns of ill health in a community and can advise you on healthy living, prevention and early diagnosis.

## After my initial visit, how will I be able to contact the practice?

Between 8am and 6.30pm you can contact any of our practices by phone, e-mail or in person. Some of our practices are open until 8pm and on Saturday mornings. They will always respond to phone calls and e-mails within 2 hours and often immediately. Outside these hours, please ring the Out of Hours Doctor Service on the number that we have given you in our information pack.

We offer consultations with doctors and nurses by phone, by e-mail and face to face. When you phone or e-mail to make an appointment the practice will agree with you which is the most suitable option for you. If you prefer continuity, then practices will always try to offer you an appointment with the clinician of your choice. Sometimes, particularly if you require an urgent consultation, they will offer you a consultation with the first available clinician.

Whichever type of consultation you have, and whatever the time of day or night, with your permission, we can arrange for your medical records to be available to the clinician so that s/he can see all relevant information. If you have an out of hours consultation, we will ensure that your registered practice is aware of it, and they will update your records accordingly within 12 hours.

## What services do you offer in your practices?

All of our practices work within a network of 15,000 to 30,000 patients across a number of practices. The network principle is that you will always be able to access the services that we offer as part of our guaranteed standard services list (see enclosed). If you are registered with a small practice, you may have to attend another nearby practice in the local network for some services.

Every practice offers, on-site, as a minimum the range of "core" services that you would expect from any general practice. Some larger practices offer a wide and growing range of additional services. Here are some examples of how the network functions:

- All practices offer a range of patient diagnostic tests in-house. If you need a blood test, then the sample will be taken in the practice and sent the samples away for analysis. The practice will advise you of the results within 72 hours.
- Some larger practices offer more specialised testing, such as ultrasound scanning, for their own patients and for those from nearby smaller practices in the network.
- If you require more specialist support and advice for a condition such as Diabetes, we may ask you to attend an appointment with a Diabetes GP or Nurse locally in the network.
- If you need an X-ray, there is a community-based X-ray service available in each borough.

Communication between practices is usually electronic. Most practices use the same computer system, but those who have a different system can still communicate with each other across the network. Practices are also able to communicate with other community based clinicians and hospitals to ensure effective transfer of relevant patient information across organisational boundaries.

You will also be able to log on to check your own health record at any time. If you don't have a computer available to you, you can use the surgery patient computer to check your records, make future appointments or re-order your medication.

In addition to the above services, practices provide home visits for housebound patients. We can also offer these patients self-monitoring equipment to measure blood pressure, blood sugar levels and other routine regular monitoring tests.

Dentists, Pharmacists and Optometrists are all an important part of our primary care services. Our information pack will give you full details of your nearest practitioners and how to access them both routinely and in an emergency. Often, they will be co-located with our general practices or will be in nearby premises, and can offer a range of services to support your health and wellbeing.

Our GPs will only ever do what they know they can do safely in their own practice, and sometimes it will be necessary to refer you for further advice or tests. Your GP will be able to offer you a consultation locally with a specialist consultant or will arrange a hospital appointment for you.

## What if I need to go in to hospital for an operation?

Our GPs will do as much as they can in primary care to avoid hospital admissions. However, if they decide that an operation is necessary, they will:

- Advise you on what to expect
- Offer you a choice of hospitals
- Increasingly, arrange for you to be a day case patient without any overnight stay
- Ensure that, if you do stay in hospital, it will only be for the minimum time and get you discharged as soon as it is safe to do so
- Support your rehabilitation and convalescence at home or in a community setting.
- Arrange any follow up consultations with the most appropriate clinician, who may be the GP, the hospital consultant or another specialist clinician.

## I've got what is known as a Long Term Condition – how will you manage that?

When a patient is first diagnosed with a long term condition, all our practices will:

- Provide you with full educational information about your condition soon after diagnosis
- Introduce you to our nursing team who lead much of our long term conditions management
- Advise you of additional support services, who will often be patient groups or charities, who are expert in the management of your condition
- Agree a package of care based on your needs. This will include a written Care Plan with mutually agreed goals and periodic and annual reviews.

If you need more specialist advice, all our practices work as part of a local network known as the Extended Primary Health Care Team. The team will service a population of 15,000 to 30,000 patients across a number of practices. The services include:

- > District Nursing, including Community Matrons to plan and oversee your care
- > Specialist nursing including School Nurses, Paediatric Nurses and other specialties
- Health Visiting
- > Midwifery
- > Physiotherapy
- > Podiatry
- Speech and Language Therapy
- Occupational Therapy
- Primary mental health services, including psychology and a range of counselling and therapy services
- Social services care

If you have a complex condition, our team will appoint a named care co-ordinator, to work with you and the rest of the team. They will then work with you to implement your Care Plan.

All community members of our teams have modern technology, including telephones with GPS navigation, so that colleagues can locate them and they can locate you as quickly as is necessary.

### What about my medications?

For those patients with long term conditions, we offer repeat dispensing from your named pharmacy without the need to request a repeat prescription from your practice. The pharmacist is an expert in medicines management and will advise when you need to see your doctor again for a review of your medications.

Your pharmacist will also advise you on any side effects or concerns that you have arising from your medication and will consult with your doctor about any recommended changes.

#### What services do your practices offer to pregnant women?

Hopefully, your practice will already know you and have offered you pre-conception advice as part of our normal service. The practice will seek to confirm your pregnancy as early as possible and offer you advice about your choice of birth settings. They will then offer you, and your partner, a range of ante-natal services including exercise and parenting classes. Our team of midwives will work closely with you and your GP to monitor your pregnancy and to support you in a safe birth.

After the birth, the practice team of doctors, nurses, midwives and health visitors will provide additional support services for the first two years. This will include:

- Immunisations
- Child development monitoring
- Parenting skills support
- Ongoing conception advice

#### What can you offer me if I am diagnosed with a terminal illness?

We will agree a Care Plan with you based on the MacMillan Gold Standard for end of life care. In addition to your GP, our extended Primary Health Care Team nurses will look after you and support and advise you on your options requiring decisions.

#### How do you assure the quality of your GPs?

All of our GPs are committed to ongoing professional development. They all have written personal development plans, and take part in an annual appraisal of their performance with a qualified GP appraiser. They attend regular education and development programmes on key GP skills.

All GPs are now required to apply for professional re-accreditation every 5 years.

GPs arrange for their practice staff to attend regular professional development training and education programmes suitable to their role. In addition to professional clinical training this includes customer care training for our reception teams. Our practices aim to build a culture of high standards of clinical care and service.

#### How do you know whether your GPs are doing a good job?

There are a number of statutory measures by which we can assess the overall quality of service provision by our primary care colleagues. In addition, we encourage a culture of incident reporting and group learning.

Our practices actively seek and welcome feedback from patients on their experience of our services, and view complaints as an opportunity to improve services.

Our aim, and that of all our practices, is to offer you a high quality primary care team service which will enable you to live the best possible lifestyle in respect of your personal health and wellbeing.

This page is intentionally left blank



## North Central London

Stephenson House 75 Hampstead Road Euston London NW1 2PL

Tel: 020 7685 6300 Fax: 020 7685 6210

Direct Line:020 7685 6243e-mail:martin.machray@nclondon.nhs.ukweb:www.ncl.nhs.uk

Date: 22 September 2011

Cllr Bull Chairman North Central London Joint Health Overview and Scrutiny Committee Haringey Council 7<sup>th</sup> Floor, River Park House 225 High Road London N22 4HQ

Dear Cllr Bull

## Re: Independent Business Review of Camidoc Limited

As promised please find attached a copy of the above report for circulation to Committee members. As you know the report was jointly commissioned by Camidoc Limited and the Commissioners representing the four Primary Care Trusts of Camden, City & Hackney, Haringey and Islington. The purpose was to explore the financial position of the company following their request for extra funding at the beginning of 2010. It did not look at broader issues such as service quality or the commissioning process.

I realise that members have waited a long time for this and it is now old but it is only recently that we have received permission form the authors to release this.

Yours sincerely

Martin Machray Deputy Director – Governance and Communications

cc Mr Rob Mack – JHOSC Committee Clerk, Haringey Council



Giles Newman Parther T +44 (0)20 7728 3453 E giles.r.newman@gtuk.com

Brian Ng Manager T +44 (0)20 7865 2508 E brian.s.ng@gtuk.com

# **NHS Camden**

Independent Business Review of Camidoc Limited

Page 31

16 July 2010

C 2019 Gravi Thomation UK 11, P. 1: MHS Damoso 1: 16 July 2010

O Grant Thornton	Private and Confidential
Our reference: GN/BN 16 July 2010	d L1 Mit minimum (General Thomation UK L1 P
NHS Camden St Pancras Hospital 4 St Pancras Way London NW1 0PE	Charlened Accountants UK member of Grant Thornton International 30 Finsbury Square London EC2P 2YU T -44 (0)20 7383 5100 F -44 (0)20 7184 4308 www.grant-thornton.co.uk
For the attention of Peter Buckman	
	Our work commenced on 26 June 2010 and our fieldwork was completed on 9 July 2010. We have not undertaken to update our report for events or circumstances arising after that date
Camidoc Linited ("Camidoc" or "the Company")	כת כת החוז המוצב או האות אורנו חושו המור.
We refer to our engagement letter dated 24 June 2010 and have pleasure in enclosing our report.	In preparing our report, our primary source has been information provided by the management of the Company listed in Appendix B and their representations made to us. We do not accept responsibility for such
Our conclusions and recommendations are included within the executive Summary, but stress that for a full understanding it is necessary to read this in conjunction with our detailed commentary set out in Sections 2 to 5.	information which remains the responsibility of the Company.
Your attention is drawn to our engagement letter in Appendix A which defines the scope of our work. This report is confidential and has been prepared exclusively for NHS Camden. Whilst other parties may be interested in	The contents of this report have been reviewed by the management of the Company who have therefore confirmed in writing the factual accuracy of this report in Appendix D.
receiving a copy of this report we stress that we cannot accept any responsibility whatsoever in respect of any reliance that these parties may place on our report in any decision that they may make in relation to the Company.	If you would like to discuss this report then please contact either Giles Newman (020 7728 3453) or Brian Ng (020 7865 2508).
We reiterate, therefore, that this report should not be used, reproduced or circulated to any other party in whole or in part, without our prior written consent.	Yours faithfully
	Grant Thornton UK LLP

Grant Thomton UK LLP is a limited liability partnership registered in England and Wales: No.OC307742. Registered office: Grant Thomton House, Melton Street, Euston Square. London NW1 2EP. A list of members is available from our registered office. Grant Thomton UK LLP is authorised and regulated by the Financial Services Authority for investment business

Page 32

~	
H	)
Sa	
SO	
E	
$\cup$	

A&E	Accident and emergency	P&L	Profit and loss account
CAGR	Compound Annual Growth Rate	p.a.	perannum
CEO	Chief Executive Officer	PUCC	Primary Urgent Care Centre
CHIP	Camden Health Improvement Practice, a service for homeless people commissioned by NHS Camden	the PCTs	Four Primary Care Trusts (i.e. NHS Camden, NHS Islington, NHS Haringey and NHS City and Hackney) which are the commissioners of the OOH Service
EBIT	Earnings before interest and tax	SIA	Service Level Agreement
EBITDA	Earnings before interest, tax, depreciation and amortisation		Serious Untoward Incident
Financial Model	Full Carnidoc Cash Flow March.xts	the Company or	Camidoc 1 imited
FYXX	Financial year ended/ending 31 March 20XX	camidoc	
GP	General Medical Practitioners	WTE	Whole Time Equivalent (Staff)
GT	Grant Thomton UK LLP	Year 1	The first 12-month period from the date of commencement of the
×	000,		new OUH contract which is yet to be agreed between between paintooc and the consortium of four PCTs (NHS Camden, NHS Islington, NHS
KPIs	Key Performance Indicators		Haringey and NHS City and Hackney). The current expectation is 1 October 2010
Management	Senior management and/or the directors of the Company	S pue C and 3	The second 12-month and third 12-month periods from the date of
NHS Camden	Camden Primary Care Trust		commencement of the new OOH contract
НОО	Out of Hours	ΥТD	Year To Date

3

Sei	Section	Page	App	Page Appendices	Page
÷	1. Executive summary	ŝ	¥.	5 A. Letter of engagement	45
2	Historical trading performance	15	ä	15 B. Principal sources of information	51
ຕ່	Historical cash flow and balance sheet	24	Ċ	24 C. Monthly cash flow forecast from July 2010 to December 2010	52
4	4. Projections for Year 1 to Year 3	8	Ū.	30 D. Factual accuracy confirmation letter	53
ມີ	Financial control environment	88			

Page 35

Grant Thornton



@ 2010 Grant Thomphold LuP 1 NHS Camden 1:16 July 2010

ummary	
cutive s	
EXe	

#### Headlines

.

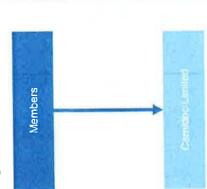
Solvency	<ul> <li>Camidoc was technically insolvent as at 31 May 2010 as its total assets are less than total liabilities by £37k</li> <li>The main liability, the amount owed to the NHS Pension Scheme in terms of top-ups for GP pensions totalling £797k at 31 May 2010 does not seem to have a due date. Total pension liability as at 31 March 2010 was £670k</li> <li>Whilst the Company continues to use this as working capital, the PCTs need to understand the extent of this liability and agree its treatment prior to the commencement of the new contract</li> </ul>
Ongoing contract	<ul> <li>The new contract does allow for the Company to make a small profit, however it is open to a number of different sensitivities</li> <li>As a result, it is uncertain whether the new contract will enable Camidoc to trade profitably into the future without either additional payments or renegotiated contract terms</li> <li>The PCTs should ensure that the risks highlighted in this report are considered before finalising the contract with Camidoc and, if necessary, redraft the contract to ensure there is scope for in year reviews to establish trading variations, especially activity</li> </ul>
Key business drivers	<ul> <li>Camidoc needs to invest in its managerial capacity to ensure that it concentrates on productivity and profitability</li> <li>The Company needs to agree with commissioners how productivity will increase over the first year/two years of the contract and recast its financial forecasts to take into account identified productivity gains</li> <li>A considered cost improvement plan needs to be actioned including as a minimum agreed levels of productivity targets and the method by which the Company is going to achieve the required improvements, along with specific responsibility and dates and key milestones</li> <li>Management should split out key contracts and report profitability for each contract to enable assessment of individual contract profitability and financial performance</li> </ul>
Management and contractual interaction	<ul> <li>Currently the Company does not provide the PCTs with information of sufficient frequency and depth, other than the quarterly Performance Quality Report which provides activity trends and reports compliance of quality requirements</li> <li>Monthly reporting packs should be agreed and put into the new contract, and a schedule of meetings agreed for regular (monthly, weekly if escalated) management meetings agreed</li> <li>The PCTs should review the level of operational and financial controls and establish whether any further issues need to be reflected in the contract.</li> <li>Currently the Company does not have sufficient operational management capacity to ensure that the key issues are addressed</li> </ul>

- 2010 Grant Thomas N. L.P. I. McS. Camber. 16 July 2010

nary
sumr
utive
Exec

## Overview of Camidoc Limited

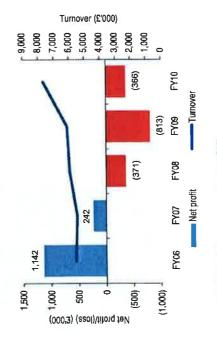
#### Legal structure



#### Key information

- a company limited by guarantee and not having a share capital
- standalone company with no parent company or subsidiary
- considered a social enterprise, not-for-profit organisation
- commenced trading from 1 April 2005 for the provision of out of hours (OOH) service
  - prior to that, the provision of OOH Service was undertaken by a GP cooperative
    - members comprise local GPs

## Summary financial results from FY06 to FY10



8. 2010 Brits Thursdon Unit. Pin MAS Canters - 19 July 2010

#### Business overview

- Camidoc is the provider of Out of Hours (OOH) Service to four local PCTs -NHS Camden, NHS Islington, NHS Haringey and NHS City and Hackney. Nearly 70% of the Company's turnover in FY10 relates to the OOH contract
- The Company provides telephone answering services and clinical cover for patients when their GP practice is closed, either during the day or at evenings and weekends
- The clinical services can take the form of:
- telephone consultation by Camidoc doctors
- provision of face-to-face services at Camidoc local centres where patients visit Camidoc doctors if required following a telephone assessment
  - home visits by Camidoc doctors if required after an initial telephone assessment
- The current OOH Contract, a block contract covering from 2005 to 2008, has been extended for no later than 30 Sept 2010 pending finalisation of the procurement process for the new OOH Contract (anticipated to commence from 1 Oct 2010) which will link payments to activity
- Other than the OOH Contract, the remaining 30% of income for Camidoc is from contracts for additional primary care services such as GP services to homeless residents in Camden, support to A&E departments at local hospitals, overnight GP cover and GP event cover

#### Statutory Directors

- There are currently 2 statutory directors based on the latest records obtained from Companies House:
- Dr Mayur Gor
- Dr Ivor Robinson
- Other than Dr Gor, none of the current leadership team (listed on Appendix B) are listed as statutory directors of the Company
- Based on the records obtained from Companies House, Michael Golding (the previous CEO) was the Company Secretary until his resignation on 31 March 2010

Executive summary

#### Key issues

Solvency	<ul> <li>Based on management accounts as at 31 May 2010, total assets are less than total liabilities by £37k. The Company is therefore technically insolvent</li> </ul>
Camidoc was technically insolvent as	The reasons behind this financial difficulty include:
at 31 May 2010 Que to its total assets being less than total liabilities	<ul> <li>poor financial planning and management as well as lack of financial governance and focus</li> </ul>
	<ul> <li>erosion of profitability due to increased expenditure and fixed costs e.g. salaries and overheads as the Company sought to increase its service quality and infrastructure capability. This is compounded by the block arrangement</li> </ul>
	for the main OOH Contract in which unit price is based on population rather than activity volume. A benchmarking study carried out by the Primary Care Foundation indicated the current unit price at the lower quartile compared to other OOH providers
	<ul> <li>additional in session payments to doctors as activity increases</li> </ul>
	<ul> <li>Carnidoc is part of the NHS Pension Scheme, hence doctors and staff are entitled to additional 14% pension contribution by Carnidoc. The outstanding contribution currently totals £797k at 31 May 2010. The PCTs need to ensure Carnidoc agrees how this liability will be settled before signing the new contract</li> </ul>
	<ul> <li>Management believes this adverse financial position will be mitigated by moving to the new OOH Contract which will link income to activity. However, we note that the contract is significantly sensitive to activity volume in which case any significant decrease in volume will reduce the Company profitability and cash flows</li> </ul>
	<ul> <li>Despite the positive cash position of the Company as at 31 May 2010, the directors of Camidoc should ensure that they</li> <li>take appropriate legal advice as to their current responsibilities under the Companies Act 2006 and the Insolvency Act</li> <li>1986 and in particular provisions with respect to wrongful trading</li> </ul>

C. 2010 Srzin Tromion DK LLP 1 NHS Campen + 15 July 2016

00

ł

cD
Õ.
B
rmance
5
0
Ť.
$\overline{\mathbf{D}}$
Ō.
2
<u> </u>
D
(T)
È.

Summary P&L

Camidoc has reported significant net losses over the last 3 years to FV10, resulting in a yearly reduction in reserves

Management considers the OOH Contract was under-funded as the unit price did not commensurate with the increased activity volume and additional investment in IT and resources by Camidoc which allows to deliver a clinically better and high quality of service

6003	FY09 Audited	FY10 Unaudited	% year-on-
P&L			
Total Income	6,137	7,673	25.0%
Cost of sales	(4,492)	(4.643)	3.4%
Gross profit	1,645	3,030	84.2%
Salaries and wages	(1,948)	(2,649)	36.0%
Other overheads	(493)	(720)	46.1%
EBITDA	(196)	(338)	(57.5)%
Depreciation, interest and tax	(21)	(28)	69.0%
Net loss	(813)	(366)	(54.9)%
Normalised EBITDA	(747)	(562)	(24.8)%
Normalised net loss	(764)	(280)	(22.7)%
KPIS			
Gross margin	26.8%	39.5%	12.7%
EBITDA margin	(13.0)%	(4.4)%	8.6%
Total activity (calls) ('000)	68	105	17.7%

Sources 1 FY10 draft management accounts: 2 FY09 audited accounts

Carnidoc made net losses of £813k and £366k in FY09 and FY10 respectively. Management has attributed the adverse trading performance to be due to: - significant under-funding of its OOH Contract by the PCTs as unit price was set at a

- the PCTs as unit price was set at a constant/reduced rate per registered patient population which did not commensurate with the increased activity volume
  - higher pay costs and overheads as a result of:
    - investment in IT infrastructure
- operational staff (call handlers, nurses)
- clinical governance in order to provide better services and clinical quality in response to a past SUI incident
- The Company also ensures that all doctor pensions are topped up with additional 14% contribution as a result of activity undertaken by the Company. Management has accounted these pension payments as a liability due by the Company. However, it is unclear whether or not this pension contribution is effectively for distribution to the GPs
- The reduced net losses in FY10 from FY09 is mainly due to additional one-off income funding received as well as income generated from new contracts •
  - Camidoc received one-off income totalling £514k in FY10 in respect of swine flu funding (£114k) and additional income funding (£400k) to assist Camidoc for liquidity purposes .

~
$\sim$
D)
_
_
•••
<b>^</b>
Ψ.
~
÷
-
1
0
ധ
. C
ш

Balance sheet and cash flow May 2010 management accounts indicated that the Company is insolvent and therefore its going concern is dependent upon PCT support and the new OOH Contract in order to generate profit and sufficient cash headroom
-----------------------------------------------------------------------------------------------------------------------------------------------------------------------------------------------------------------------------------------------------------------------

flow
cash
and
sheet
balance
nmary

	FY09	FY10		
E'000	Audited	Unaudited	% growth	
Balance sheet				less than total liabilities by ±37K
Fixed assets	71	44	(38.1)%	<ul> <li>The Company's ability to continue as a going concern is</li> </ul>
Net current assets/(liabilities)	335	(5)	(101.4)%	heavily dependent upon the commencement of the new
Cash balances	357	387	8.4%	OOH Contract from which it needs to generate sufficient
Relained profits	405	39	(60.3)%	profit and cash headroom
Cash flow				<ul> <li>Camidoc currently has no overdraft facility or working</li> </ul>
Operating cash flow	(546)	31	(105.7)%	
Capital expenditure	(09)	(1)	(97.6)%	
Net cash flow	(265)	30	(105.1)%	

Camidoc currently has no overdraft facility or working capital facility and has sought assistance or support from the PCTs rather than other forms of support or debt	
At 31 March 2010, the Company had a total pension liability of £670k in relation to unpaid NHS Pension	
Scheme contribution for doctors. Total pension liability at 31 May 2010 was $\mathcal{E}797k$ . The Company has budgeted to	
repay the outstanding pension liability at an amount of £60k per month effective August 2010	

Latest cash flow forecast suggests that the Company will have insufficient cash to trade in September 2010 and is heavily deliant on cash flows from the new OOH contract

$\geq$
đ
E
Ľ.
0
≦.
5
×
ш

ntrol environment. angements and introduced	t is recognised that further	the Company first started dsheets. The number of ling the recruitment of a	icy of Board meetings meeting in advance of the eting is scheduled,	inances have been ntre and service line the Board once in the last ders
g governance arrangements and the c pany improved clinical governance a	corporate governance arrangements. //ce Improvement Plan	s have been weak. In November 2005 nting records were held on Excel spre d from 1 to 3 during the last year, incl	re Company recognise that the freque formance reports will go to every Boa se), and in months where no Board m	an on clinical governance and targets. dence based decision making. Cost ( a of the Company has been reported hare well compared to other OOH pro-
Historically, the Company has been reactive in improving governance arrangements and the control environment. Following an adverse SUI investigation in 2007, the Company improved clinical governance arrangements and introduced three new "lay" Board members	These Board members have been introducing improved corporate governance arrangements. It is recognised that further improvements can be made and reflected within the Service Improvement Plan	The Directors acknowledge that historic financial controls have been weak. In November 2009, the Company first started to use the Sage accounting package. Prior to this accounting records were held on Excel spreadsheets. The number of staff with finance experience and expertise has increased from 1 to 3 during the last year, including the recruitment of a qualified accountant as a "lay" Board member	Board meetings have not been held on a timely basis. The Company recognise that the frequency of Board meetings should increase, and this is due to improve in FY11. Performance reports will go to every Board meeting in advance of the meeting (whereas in the past this was not always the case), and in months where no Board meeting is scheduled, directors will receive a performance report	The focus of performance reporting to the Board has been on clinical governance and targets. Finances have been reported to the Board, but not in a way which informs evidence based decision making. Cost centre and service line reporting has not been in place. Productivity performance of the Company has been reported to the Board once in the last three years, and performance in this area does not compare well compared to other OOH providers
<ul> <li>Historically, the Cc Following an advei three new "lay" Bo</li> </ul>	<ul> <li>These Board mem improvements can</li> </ul>	<ul> <li>The Directors ackr to use the Sage ac staff with finance e qualified accountar</li> </ul>	<ul> <li>Board meetings has should increase, a meeting (whereas directors will received)</li> </ul>	<ul> <li>The focus of perfore reported to the Bore reporting has not the three years, and p</li> </ul>
inancial	een recognised Jancial control	iken to address nprovement plan r improve ncial control		
Governance and financial control	Weaknesses have been recognised in governance and financial control.	Actions have been taken to address these. The service improvement plan has actions to further improve governance and financial control	arrangements	

Ħ

~
E.'
~
10
F
-
ā
05
Ψ.
2
Ξ.
-
*
0
œ.
×.
<b>.</b>
ш

<ul> <li>Our work on forecasts has been based on the three-year Financial Model prepared by management for the bid submission of the new OOH Contract</li> <li>Management has recently revisited certain assumptions made in the fore contracts in order to produce an integrated financial model for Camidoc</li> <li>Management has recently revisited certain assumptions made in the fore contracts in order to produce an integrated financial model for Camidoc</li> <li>Management has recently revisited certain assumptions made in the fore casts need to link to the current trading results and opening time (a productivity metric). We also understand that there are recent changes in other contracts e.g. increased income for District Nurse Messaging and cessation of John Howard contract</li> </ul>
---------------------------------------------------------------------------------------------------------------------------------------------------------------------------------------------------------------------------------------------------------------------------------------------------------------------------------------------------------------------------------------------------------------------------------------------------------------------------------------------------------------------------------------------------------------------------------------------------------------------------------------------------------------------------------------------------------------------------------------------------------------------------------------------------------------------------

Executive summary

Key issues (continued)

Financial con	Financial control environment	
Issues	Summary observations	Comment/recommendations
Board reporting	<ul> <li>Board meetings in FY10 were held on a quarterly basis. The Company has recognised that Board meeting should be held more frequently</li> <li>The Company has a service improvement plan drafted to deliver change. Actions to be taken to improve Board processes have been noted as:         <ul> <li>Review information currently presented to the Board and its committees</li> <li>Define roles for every Board member</li> <li>Reports have not been made to the Board and its productivity</li> </ul> </li> </ul>	<ul> <li>The Board should receive information on productivity metrics on a Company wide basis. This will identify areas for improvement which will help the Board deliver key contracts in a more efficient way</li> </ul>
Financial reporting	<ul> <li>Historically, financial reporting has not been timely or presented in a clear way</li> <li>Actions have been developed to improve financial reporting, such as migration of financial data onto the Sage system and having more frequent Board meetings</li> <li>The finance capacity and capability has recently been improved, which gives some assurance that further improvements in the financial reporting arrangements can be made</li> </ul>	<ul> <li>The Board should put in steps processes to ensure that finance information is reported to the Board taking into account:         <ul> <li>timeliness of information including submission of monthly management accounts, rolling cash flow and forecasts</li> <li>separate identification of significant contracts by income and costs</li> <li>integration of finance and other performance information, such as productivity and clinical indicators</li> </ul> </li> </ul>
Board composition	<ul> <li>There is no current substantive CEO appointment. It is hoped that a CEO will be appointed on a permanent basis by January 2011. Currently one of the non-executive directors is filling this post on a part time basis. It is important that the Company consider the skill set of the CEO when making the appointment, especially with the changes expected within the NHS in the next 12-24 months</li> </ul>	<ul> <li>The Board should draw up a job specification detailing the desired and essential skills and experience that is required for the CEO. This will help the Board in choosing the most appropriate candidate to be appointed to this position</li> <li>The appointment will be an important step to the Company increasing its operational management capacity</li> </ul>

D 2010 Grant Thermor UK LLP 1 NHS Cumper | 16 July 2010

ervice improvement plan drafted to deliver taken to improve Board processes have been n currently presented to the Board and its ery Board member ery Board member	ssues iovernance tructure		
		5	ō

Executive summary

2. 2010 Grain Thoman EX11.2 1 NHS Canned 1:15 July 2010.



Historical trading performance

### Financial overview

#### Summary financials

	00 PIO->	<-Old OOH contract>	ļ	-New DOH contract	ract>
	FY09	FY10	Year 1	Year 2	Year 3
5,000 E	Audited	Unaudited	Forecast	Forecast	Forecast
P&L					
Total Income	6,137	7,673	6,929	6,933	6,938
Cost of sales	(4,492)	(4,643)	(3,396)	(3.401)	(3,405)
Gross profit	1,645	3,030	3,533	3,533	3,533
Salaries and wages	(1,948)	(2,649)	(2,528)	(2,579)	(2.629)
Other overheads	(493)	(720)	(650)	(658)	(999)
EBITOA	(96/)	(338)	355	296	238
Depreciation, interest and tax	(17)	(28)	(24)	(32)	(39)
Net (loss)/profit	(813)	(365)	330	265	199
Balance sheet					
Fixed assets	71	44	n/a	n/a	n/a
Net current assets/(liabilities)	335	(2)	n/a	n/a	n/a
Cash balances	357	387	n/a	n/a	n/a
Retained profits	405	39	n/a	n/a	n'a
Cash flow					
Operating cash flow	(546)	31	(66)	298	239
Capital expenditure	(09)	(1)	(30)	(0E)	(30)
Net cash flow	(592)	30	(129)	268	209
KPIs					
Gross margin	26.8%	39.5%	51.0%	51.0%	50.9%
EBITDA margin	(13.0)%	(4.4)%	5.1%	4.3%	3.4%
Total activity (rails) (1000)	88.9	104.6	70.0	70.0	70.0

38 0 Management tas not ordered the 3 Year Forencial Movel with the operating balance sheet as the stand of the for the rew COH Conflacts was unknown at the time of precaring the inner We liver therefore not included the halance sheet forecast within the suble above.

within the style above 2. Total adaptive callist are the relevator vear basis (i.u. 1. January to 31 Dolocintor) Sources 1. Konstantinon 2. Financol Mode:

#### Overview

- Since FY08, Camidoc is reporting net losses for the year, most recently amounted to £813k and £366k in FY09 and FY10 respectively
- CODE SHALL SHOW UND SHALL FOR THE HERMAN AND BOOT ST

- Management has attributed the adverse trading performance to be due to:
- significant under-funding of its OOH Contract by the PCTs as unit price was set at a constant/reduced rate per registered patient population which did not commensurate with increased activity volume
  - higher fixed overheads as a result of investment in IT infrastructure, operational staff (call handlers, nurses) and clinical governance in order to provide better services and clinical quality in response to a past SUI incident
- The Company is technically insolvent at present and its going concern is dependent upon granting of the new OOH Contract which it needs to generate profit and improve cash in Year 1 to 3 of operation

#### New OOH Contract

- Carnidoc is currently in negotiation with the PCTs in relation to the new OOH Contract
- Management has considered the Company financial forecast on the assumption that the new OOH Contract is to start from 1 October 2010
- Under the new contract, Camidoc is forecasting to achieve net profit of £0.3 million in Year 1, reducing to £0.2 million in Year 3
- When sensitised, the contract may not provide sufficient headroom for ongoing trade, especially if activity levels decrease (see Section 4 of this report)

### Update to the Financial Model

- Year 1 to 3 forecasts presented in the table opposite was derived based on management assumptions made for the purpose of its bid submission
- Management has recently revisited certain assumptions made in the bid including activity volume, doctor rates and length of activity time (a productivity metric). We also understand that there are recent changes in other contracts e.g. increased income for District Nurse Messaging and cessation of John Howard contract. However, management has not yet updated these and consider their impact to other assumptions in the Financial Model

Historical trading performance

# FY10 trading performance against estimated outturn

## FY10 trading performance - actual versus estimation

unding from the four PCTs to improve Camidoc liquidity position

	FY10	FY10	FY10	<ul> <li>£400k one-off income funding from the four PCTs to improve Camidoc liquidity position</li> </ul>
£000.3	Actual	Estimated	Variance	<ul> <li>£114k one-off income to address the impact of swine flu on activity</li> <li>c+ 224r new income streams not new incide estimated i.e. CHID contract (£768k) provision of GP services at A&amp;E</li> </ul>
Total Income	7,673	5,935	1,738	department at North Middlesex Hospital (£227k), Whitington Hospital (£120k) and John Howard Care Centre
Cost of sales				(£109k)
Dactars' Fees	(4,405)	(3.267)	(1.138)	
Medical Supplies	(136)	(128)	(8)	<ul> <li>higher expenditure on doctor fees to meet higher demand from swine flu (£103k) and general increase in activity.</li> </ul>
Others	(102)	(116)	14	volume for the OOH Contract
Grass profit	3,030	2,424	909	<ul> <li>provision of new contracts as discussed above (e.g. CHIP and hospital support)</li> </ul>
Selaries and wages	(2,649)	(2.047)	(602)	
Rent	(102)	(84)	(61)	<ul> <li>remnitment of new Mentical Director and clinical povemance lead who joined part year through in FV10</li> </ul>
Overheads	(617)	(265)	(352)	<ul> <li>additional headcount (nurses, call handlers, salaried GPs) to meet new contracts obtained</li> </ul>
EBITDA	(338)	29	(367)	
Depreciation	(28)	(25)	(3)	
Net (loss)/profit	(366)	4	(370)	<ul> <li>back-pay of rent and service charges for premises (£116k) relating to the previous two years</li> </ul>
KPIs				<ul> <li>In-relation experiation (c. system manufacture)</li> <li>Indiate than expected legal fees, professional (ces</li> </ul>
Gross margin	39.5%	40.8%	(1.4)%	
EBITDA margin	(4.4)%	0.5%	%(6.7)	
Total activity (calls) ('000)	104.6	92.3	(12.3)	
Doctors' Fees as % of Income	57.4%	55.0%	(2.4)%	
Sources 1 Monagement information; Sudget Proposal 09-10 (2) xts				

#### Overview

- The Company does not undertake annual budgeting process nor does it monitor its performance against budget on a regular basis
- The FY10 estimated outturn in the above table represents breakeven financial forecast estimated by the previous CEO
  - The lack of sufficient financial monitoring has left the Company dependent on subsidy from the PCTs
- Whilst greater levels of financial management are put in place, the Company has yet to provide confidence that the finances are being managed robustly enough to avoid future cash flow problem

2 2010 Gram Thornice UN LLP A NHS Camples 1 16 July 2010

Historical trading performance

## Quality of earnings and cash

## Management identified normalisation adjustments

000.3	FY09 Audited	FY10 Unaudited	Income support from the PCTs to address the step increase in activity relating to swine flu epidemic between April-July 2009 prior to the start of the National Flu Helpline and website. Carnidoc has
EBITDA	Analy		quantified the cost associated to swme flu to be £114k, which was largely made up of additional doctor fees and call handlers
Reported EBITDA Income:	(9RJ)	(955)	
Swine flu one-off income funding	1005	(114)	
One-off additional income funding		(400)	Further funding from the PCTs to assist Camidoc improving its liquidity position
Expenditure:			
Additional costs due to swine flu		114	
Back pay of rent	•	116	
Consultation events	49	•	Back payment of rent expense for the premises at SI Prancas Hospital in which Camidoc operates
Bid costs	].	80	(auministration and clinics)
Total management adjustments	49	(224)	
Normalised EBITDA	(147)	(262)	
Cash balance			Costs incurred in relation to the preparation and submission of Camidoc bid for the new OOH contract
Reported cash balance	357	387	
Total management adjustments	49	(224)	
Normalised cash balance	406	18	
			Consultation events to seek feedback from general public regarding Carnidoc service and operational
Sources 1 Management into mation			matters

2010 Grant Thomson UK LLP 1 NHS Camden 1 16 July 2010

₽

performance
trading
Historical

#### Income

### Income analysis by contracts

		Contract	FY10 income	% of	٠
Service	Commissioners	type	E*000	income	
OOH contract (existing)	NHS Camden, NHS Istington, NHS Haringey and NHS City and Hackney	Block	4,784	68.5%	
Other recurring contract					0
CHIP	NHS Camden	Block	768	11.0%	•
Practice income	166 surgeries at present	Hybrid	600	8.6%	٠
North Middlesex Hospital support	North Middlesex Hospital	Block	287	4.1%	
PUCC overnight care	NHS City and Hackney	Block	280	4.0%	
Whittington Hospital support	NHS Islington	Block	120	1.7%	•
District Nurse Messaging	NHS Camden, NHS Islington and NHS City and Hackney	Block	75	1.1%	
Safe Haven	NHS Camden and NHS Islington	Block	90	0.4%	
Dental triage	NHS Camden, NHS Islington and NHS Haringey	Block	ន	0.3%	
OOH prison cover	NHS Islington	Block	15	0.2%	
PCT event cover	NHS Camden	Block	80	0.1%	•
Subtotal			6,989	100.0%	
Non-recurring and a ceased contract Additional funding for Swine Flu NHS NHS	ntract NHS Camden, NHS Islington, NHS Haringey and NHS City and Hackney		114	n/a	٠
One-off additional funding	NHS Camden, NHS Islington, NHS Haringey and NHS City and Hackney		400	n/a	
John Howard support	North East London Mental Health	_	170	n/a	
Total Income in FY10			7,673	n/a	

aces 1 Menance of Information

#### Overview

 The table opposite provides the list of Carridoc's contracts and income breakdown for FY10 based on discussion with management

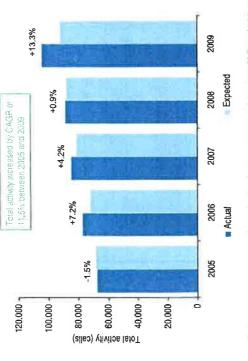
### OH Service with four local PCTs

- The current OOH Service is contracted under block contract arrangement
- Income is based on a standard unit price of £5.31 per registered population within the area, generating a total revenue of £4.8 million in FV10 irrespective of the actual activity volume
- The contract was originally awarded to Camidoc covering a period of three years from 1 April 2005 to 31 March 2008. However, the provision of OOH Service has been extended at the PCTs request pending conclusion of the procurement process for the new OOH contract which will be driven by activity demand rather than a block contract. At present, the extended contract will end by 30 Sept 2010
- The Company invoices on a quarterly basis in advance until January 2010 when invoices were raised on a monthly basis in advance to assist Camidoc liquidity
- Analysis on activity is provided overleaf

performance
trading
Historical

### Income (continued)

### **OOH Contract - activity trends**



(also Toper administration where year above is for the addresser year pasts year. Turnum to 31 bit comparing the second the transitional addresses were not been been addressed on the basis where addresses were not been been addresses where a basis addresses were addresses

## **OOH Service with four local PCTs (continued)**

- The chart above shows the total activity for the OOH Contract over the last five calendar years in comparison to the level expected by Camidoc at the beginning of the year
- Camidoc has experienced an increase in activity year-on-year since the contract commencement with a CAGR of 11.5% between 2005 and 2009
- Total activity generally exceeded expectation with over-activity ranging from +0.9% and +13.3% per year. The highest over-activity in 2009 of 13.3% is mainly caused by exceptional demand relating to the swine flu epidemic

#### Other key contracts

#### CHIP

- This relates to provision of GP service to homeless residents in Camden
- The service was commissioned by NHS Camden from 1 June 2009 for a period of 5 years on a block contract arrangement

#### Practice income

These are income from GP surgeries which have not opted out from the OOH Service commissioned by the PCTs. At present, Camidoc generates income by way of a standard price per patient list for call handling arrangement plus additional income from additional clinics provided by Camidoc doctors

### North Middlesex Hospital support

 This relates to provision of Camidoc's doctors to support the A&E department at North Middlesex Hospital in delivery of A&E activity and meeting the hospital 4-hour A&E target

#### PUCC overnight care

 This is an additional service in addition to the existing OOH Contract with NHS City and Hackney where Camidoc provides overnight GP support and receptionist at Homerton Hospital

#### Other key contract

Carnidoc provides GP support for A&E department at Whittington Hospital

## Cessation of a contract in June 2010

 The provision of primary care service to John Howard Centre in Hackney has recently been terminated in June 2010

[1] 2010 Gram Thomach UK L.<sup>2</sup> 1 MHS Campber 138 July 2010

performance
trading
Historical

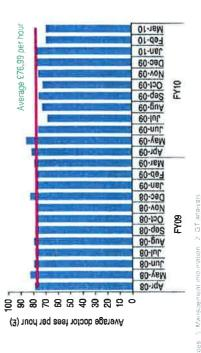
#### Gross margin

#### **Gross profit analysis**

	FY09	FY10
000,3	Audited	Unaudited
Total Income	6,137	7,673
Cost of sales		
Doctors' Fees	(4,266)	(4.405)
Medical Supplies	(130)	(136)
Motor Expenses and Travel	(36)	(23)
Telephone and intermet charges	(09)	(78)
Total cost of sales	(4.492)	(4,643)
Gross profit	1,645	3,030
KPIs		
Gross margin - as reported	26.8%	39.5%
Gross margin - excludes one-off income	26.8%	36.6%
Doctors' fees as % of income - as reported	69.5%	57,4%
Doctors' fees as % of income - excludes one-off income	69.5%	61.5%
Average doctor fees her hour (\$)	279.25	274.73

Sources 1. Managementation to EV09 subject seconds and EV10 state managements acc

#### Doctor fees per hour



C 2010 Grant Thoman UK LLP 1 NHS Camden 1 16 July 2010

#### Overview

• The Company has shown an improved gross margin from 26.8% in FY09 to 36.6% in FY10 predominantly driven by a net decrease in doctor fees per hour

#### **Doctors Fees**

 Doctors fees are the largest variable costs for the Company, representing 95% of cost of sales in both FY09 and FY10

#### Doctor rates per hour

Below are the doctor rates payable by Camidoc at present in 2010:

		Pre-May	May-June	From July	
				20102	
1	Monday to Friday evening:				
	from 7.00 pm to midnight	£60	£55	£60	
	from midnight to 8.00 am	£76	£70	£75	
I	Saturday and Sunday				
	from 7.00 am to midnight	£70	£60	£70	
	from midnight to 7.00 am	£82	£70	£80	

- Doctor fees per hour for the last 2 years to March 2010 averaged at £77 per hour which is closer to the highest rates for shifts after midnight
- In response to financial pressures experienced by the Company, management has reduced the hourly rates paid to doctors at the beginning of 2009 and again in May 2010. This contributes to the overall decrease in doctor fees per hour which resulted in improved profit margin in FY10 compared to FY09
- Management has recognised the need to increase doctor rates to mitigate against the risk of doctors not willing to fill shifts and has brought forward the increase from 1 October 2010 to 1 July 2010. We have considered the financial impact of further increase of doctor rates in Section 4 of this report

Historical trading performance	
Gross margin (continued)	
% of patient consultation per doctor allocated hours <sup>70%</sup> ]	Doctors Fees (continued) Productivity
65% 599.2%	<ul> <li>The Company does not currently report or analyse the level of doctor productivity in delivery of the demand activity</li> <li>The chart opposite analyses the extent of doctors time spent to deliver patient</li> </ul>
% peadent of %	<ul> <li>In the absence of other data, this measurement represents a monumy pass productivity and how well the Company manages its doctors time in accordance with activity pattern within the OOH shifts</li> </ul>
01 01 02 02 02 02 02 02 02 02 02 02 02 02 02	<ul> <li>Based on the analysis presented opposite, an average of 57% of doctors' paid hours were spent to deal with patient consultation with an overall improvement from 51% in April 2008 to 59% in March 2010</li> </ul>
Scattors         May 0           May 0         Uni-(	<ul> <li>In addition, our analysis from the data suggests that Camidoc has an average of 2 calls per doctor hour in 2009 (calendar year basis). This is in line with the benchmarking study carried out by the Primary Care Foundation which put Camidoc productivity level at the lower quartile of other OOH providers</li> </ul>
•	<ul> <li>Management ability to increase the productivity of its doctor workforce would allow Carnidoc to become increasingly competitive and profitable</li> </ul>

R 2010 Gram Toomion UN LLP 1 NHS Camden 16 July 2010

Page 52

performance
trading
Historical

#### Expenditure

#### Expenditure summary

	FY09	FY10
£000	Audited	Unaudited
Salaries and wages		
Salaries and wages	Not available	(363)
Administrative	Not available	(340)
Call Handlers	Not available	(646)
Management	Not available	(263)
Supervisors	Not available	(176)
Board	Not available	(189)
Drivers	Not available	(290)
Receptionists	Not available	(230)
Nursing	Not available	(124)
Healthcare Assistant	Not available	(1)
Subtotal	(1,923)	(2,622)
Directors' Emoluments	(25)	(27)
Total salaries and wages	(1,948)	(2,649)
Overheads		
Rent	•	(102)
Service charges	(18)	(66)
IT related expenditure	(152)	(155)
Advertising	(26)	(44)
Public and patient external consultancy	(55)	(38)
Consultation events	(49)	1.1.1
Course and training	(35)	(16)
Legal and professional fees	(19)	(32)
Depreciation charge	(35)	(28)
Other overheads (individually below 228k)	(140)	(211)
Total overheads	(528)	(748)
Total expenditure	(2.476)	(3.397)
and the second se	TOV UV	265 25

## Sources 1. EV0R auduted programs and FV10 memopernent accounts

2 2010 Gradi Thompon UK ELP 7 MHS Carrison 16 July 2010

#### Pay costs

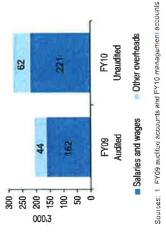
- Payroll accounted for c.78% of total expenditure in FY09 and FY10
- The increase in pay costs from £1.9 million in FY09 to £2.6 million in FY10 is mainly due to the following:
- additional staff resources such as call handlers and nurses to deal with both increasing demand in activity for the OOH Contract and provision of new services/contracts e.g. CHIP, hospital support I
- new Medical Director and clinical governance lead during FY10 I
- Analysis of headcount/WTEs is currently not readily available for our work

#### Other overheads

result of additional premises costs relating to back payment of rent and service Total overheads increased from £528k in FY09 to £748k in FY10 mainly as a charges for the previous two years for the premises at St Pancras Hospital


### Average monthly expenditure

 The average monthly expenditure has increased between the last two years to FY10 as shown in the chart below:



Page 54

Grant Thornton



© 2016 Grant Thomation UK LL P. I. NHS Camden 1: 16 July 2010

sheet
nce s
bala
v and
h flov
I cas
istorica
Т

### Cash flow overview

#### Summary cash flow

	FY00	FYI F
£,000	Audited	Unaudited
EBITDA	(196)	(338)
Working capital movement		
Stock	(2)	•.)
Debtors	107	(108)
Creditors	148	477
Operating cash flow	(546)	31
Interest income	24	0
Tax	(6)	
Capital expenditure	(60)	(1
Net cash flow	(282)	30
Opening cash balance	950	357
Closing cash balance	357	387

Seuross - EVRD arelt mixing sment accounts -2 EVDS midited accounts -3 GF smalvers

#### Basis of preparation

- The Company's audited and management accounts did not contain a cash flow statement
  - The table opposite shows the cash flow summary of the Company derived based on information available from the accounts

#### Commentary

 The Company had a cash balance of over £350k as at the last two balance sheet dates

#### FY09

• The negative cash flow of £592k is mainly caused by the Company recording losses at the operating level (EBITDA)

#### FY10

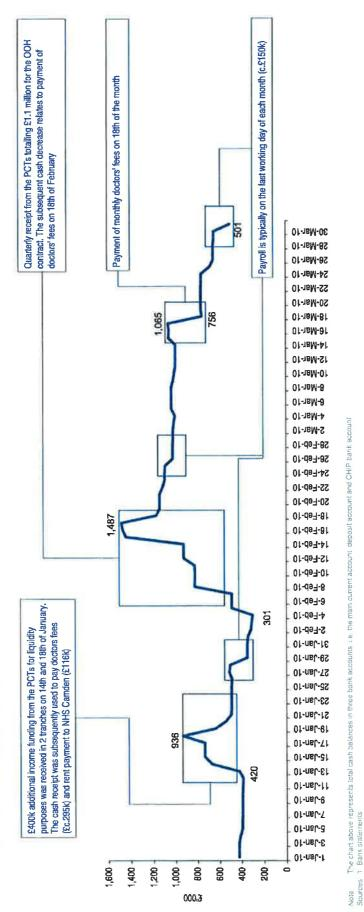
- A marginal positive operating cash flow of £31k was recorded in spite of operating losses due to cash released from working capital
- This is largely due to the Company using the increase in doctor pension liability owed by the Company (c.£300k) as working capital in FY10
- Total doctors pension liability as at 31 March 2010 was £670k. This has still not been paid

2 2010 Grant Thomain UK LLP 1 NHS Cambon 1 18 July 2010



## Cash flow overview (continued)

## Intra month cash analysis from January - March 2010



© 2010 Grant Thornton UK LLP + NHS Camden 1 15 July 2010

Page 56

sheet
balance
flow and
cash flow
Historical

# Monthly cash flow forecast outturn to December 2010

## Summary cash flow forecast from July to December 2010

SUMMINE & CASH NOW INCREASE MAIN AND S							Commentary
	Jul-10	Aug-10	Sep-10	Oct-10	Nov-10	Dec-10	<ul> <li>The table opposite summarises management forecast of monthly cas</li> </ul>
5,000	Forecast	Forecast	Forecast	Forecast	Forecast	Forecast	31 Dec 2010 from the actual cash balances as at 30 June 2010
Cash inflows							<ul> <li>Management has not prepared a cash flow statement to bridge the bar</li> </ul>
OOH Contract - old contract	258	406	406	406	303	4	sheet as at 30 June 2010 from the vear end position at 31 March 201
OOH Contract - new contract	,	ı	•	451	451	451	therefore unable to consider the impact of this to the monthly cash flo
CHIP	64	64	2	64	64	64	forecast provided opposite
Practice Income	50	50	50	50	50	20	
Other	14	14	14	14	14	14	<ul> <li>The cash flow forecast opposite is prepared by management based of</li></ul>
Total receipts	387	534	534	985	579	579	following assumptions:
Cash outflows							<ul> <li>that the existing old OOH contract is extended up to 30 Sept 2010</li> </ul>
Doctors Fees	(273)	(270)	(270)	(270)	(270)	(270)	OOH contract is assumed to start on 1 Oct 2010
Doctors' pension contribution		(120)	(120)	(120)	(120)	(120)	<ul> <li>the Company had an opening cash position of £528k as at 1 July in</li> </ul>
Salaries and wages	(286)	(140)	(140)	(140)	(140)	(140)	
PAYE	(02)	(02)	(02)	(02)	(02)	(02)	- there are no material changes in the Companys trading performa
Staff pension	(25)	(25)	(25)	(55)	(25)	(25)	cash flow profile for the period from 31 March 2010 to 30 June 20
Medical Supplies	(12)	(12)	(12)	(12)	(12)	(12)	including unwinding of working capital balances
Premises Rent & Service Charges	(2)	(23)	(18)	•	•	•	<ul> <li>forecast repayment of the existing pension liability for doctors by a</li> </ul>
Telephone and travel costs (fuel)	(8)	Ē	Ē	Ē	E	E	of £60k per month from August 2010 onwards
IT equipment		•	•	(30)	•	•	
IT Licenses	ı	•		(8)	•	•	It is assumed that the new OOH contract will commence from 1 October 2010. High cash inflow of £85
IT Support/Development	(24)	(25)		9)	(25)	•	
Staff training and welfare	(2)	(2)	(2)	(2)	(2)	(2)	
Recruitment	(9)	(*))	•	•	•		<ul> <li>£451k cash receipt relating to October 2010 billing under the new contract (monthly in arrears)</li> </ul>
Membership fees and subscriptions	(2)	(2)	(2)	(2)	(2)	(2)	
Insurance	(3)	(E)	(E)	(6)	(3)	(3)	Management has included in the cash flow forecast the impact of increase in doctor rates with effect fr
Office Supplies	(4)	(E)	(E)	(2)	(2)	(2)	
Cars maintenance	(2)	(2)	(2)	(2)	(2)	(2)	an A Construction of Transmission of the Article State of the Article St
Board Meetings	£	Ξ	£	(1)	(I)	(1)	The Company expects to pay pension contiguation to outcols in alleals. The paynement of a contract and settlement of existing the high amounting to 560k per mo
Legal/Professional/Accounting	(2)	(2)		(2)	(2)	(2)	doctors pension is made up of 14% pension contribution by the Company and voluntary contribution by
Marketing materials and website	(3)	(1)	(1)	(1)	(1)	(1)	
Total payments	(129)	(107)	(675)	(169)	(684)	(693)	The lowest needboom is evoluted at the and of Aumist 2010 with lowest rach halance of £13k
Net cash flow	(342)	(173)	(141)	288	(105)	(80)	
Opening cash balance	528	186	13	(128)	161	28	
Closing cash balance	186	13	(128)	161	88	(24)	Sources CFF v Actuals (July 10 onwards 050710 xls
			1				

#### Commentary

- able opposite summarises management forecast of monthly cash flow to ic 2010 from the actual cash balances as at 30 June 2010
- as at 30 June 2010 from the year end position at 31 March 2010. We are gement has not prepared a cash flow statement to bridge the balance ore unable to consider the impact of this to the monthly cash flow ast provided opposite
- ash flow forecast opposite is prepared by management based on the ing assumptions:
- at the existing old OOH contract is extended up to 30 Sept 2010. The new )H contract is assumed to start on 1 Oct 2010
- : Company had an opening cash position of £528k as at 1 July 2010
- are are no material changes in the Company's trading performance and sh flow profile for the period from 31 March 2010 to 30 June 2010 luding unwinding of working capital balances
- ecast repayment of the existing pension liability for doctors by an amount E60k per month from August 2010 onwards

It is assumed that the new OOH contract will commence from 1 October 2010. High cash inflow of £857k is made up of	cash inflow of £857k is made up of
the following:	
<ul> <li>£406k cash receipt relating to Sept 2010 billing under the old contract (monthly in advance)</li> </ul>	r in advance)
<ul> <li>£451k cash receipt relating to October 2010 billing under the new contract (monthly in arrears)</li> </ul>	nthly in arrears)
Management has included in the cash flow forecast the impact of increase in doctor rates with effect from 1 July 2010	rates with effect from 1 July 2010
The Company expects to pay pension contribution for doctors in arrears. The payment of £120k in Aug 2010 comprises	nt of £120k in Aug 2010 comprises
pension contribution for July 2010 of £60k and settlement of existing liability amounting to £60k per month. Monthly	ing to £60k per month. Monthly
doctors pension is made up of 14% pension contribution by the Company and voluntary contribution by the doctors	tary contribution by the doctors

© 2010 Grant Thornton UK LLP 1 NHS Cameian 1 16 July 2010

sheet
balance
/ and
flow
cash
Historical

## Balance sheet overview

### Summary balance sheet

	31-Mar-09	31-Mar-10	٠
E,000	Audited	Unaudited	
Fixed assets			٠
Computer Equipment	51	30	
Office Equipment	20	14	
Total fixed assets	11	44	
Current assets			3
Stock	29	29	٠
Trade debtors	680	679	
Other debtors	7	119	
Prepayments and accrued income	21	17	
Cash at bank and in hand	357	387	
Total current assets	1,094	1,232	
Current liabilities		-	
Trade creditors	(305)	(382)	
Doctors pension liability	(370)	(670)	٠
Other taxes and social security costs	(43)	(66)	
Other creditors		(10)	
Accruals and deferred income	(37)	(60)	
Corporation Tax	(2)	(5)	
Total current liabilities	(760)	(1,237)	
Net current assets/(liabilities)	335	(5)	
Net assets	405	39	
Capital & Reserves			
Share Capital	•	•	
Retained profits - opening balance	1,218	405	
Net loss for the year	(813)	(366)	
Shareholders' funds	405	39	
KPIs			
Trade debtor days	40.4	32.3	
Trade creditor days	24.8	30.8	

Sources EV10 drift instance trent accounts 2. EV09 and ted accounts

C. 2010 Grant Thomson UK LUP 1 NHS Camden 1 16 July 2010

#### Overview

- The Company had a low level of reserves as at 31 March 2010 with retained profits of £39k which represents 11% of its current year loss
- As at 31 May 2010, the Company is technically insolvent as its total assets are less than total liabilities by £37k

#### **Vorking capital**

- As at 31 March 2010, a high proportion of trade debtors (53%) are owed more for than 3 months. Management has stated that long outstanding debtor balance is one of the factors which resulted in the Company not paying the doctor pension liability (further explained below)
  - Other debtors as at 31 March 2010 includes £90k amount owed by Laurels Healthcare Limited which is the joint-partner of GP-led health centre in Haringey
- The Company has a high outstanding liability relating to doctors' pension contribution by Camidoc (i.e. 14% contribution on top of doctor fees) totalling £670k as at 31 March 2010 (31 March 2009: £370k). Management has advised that the outstanding pension liability did not include the voluntary pension contribution by doctors

shee'
ance
d bal
and
flow
cash
torical
His

## Movement in reserves

#### Movement in reserves

5,000	31-Mar-05 Audited	31-Mar-06 Audited	31-Mar-07 Audited	31-Mar-08 Audited	31-Mar-09 Audited	31-Mar-10 Unaudited
Retained profits						
Opening balance	211	412	1,346	1,589	1,218	405
Net profit/(loss) for the year	201	1,142	242	(371)	(813)	(366)
Distribution to members	9	(207)	•	•		•
Closing balance	412	1,345	1,589	1,218	405	39

Sources 1 FY16 draft overagement accounts 2 FY95-FY09 audited activitits

#### Commentary

- As at 31 March 2010 the Company has a low level of reserves with retained profits of £39k, equating to 11% of its FY10 net losses
- The erosion of reserves over the years since FY08 was due to losses made by the Company

Carnidoc had £412k retained profits as at 1 April 2005 when the current OOH contract commenced


•

•

- The Company made a £0.2 million distribution of reserve to its members in FY06 and managed to increase its retained profits to £1.6 million as at 31 March 2007
- No further distribution to its members was made subsequent to FY06

Page 60

Grant Thornton



© 2010 Grant Thernton UK LLP 1 NHS Camden 1 16 July 2010

<ul> <li>The table opposite shows the Company's forecast P&amp;L for the first to third year of operating under the new OOH contract based on the 3-year Financial Model used by Camidoc for the bid purposes</li> <li>Management has recently revisited certain assumptions made in the bid including activity volume, doctor rates and length of activity time (a productivity metric). We also understand that there are recent changes in other contracts e.g. increased income for District Nurse Messaging and cessation of John Howard contract. However, management has not yet updated these and consider their impact to other assumptions in the Financial Model consider their impact to other assumptions within the financial model and stress tested to identify assumptions within the financial model and stress tested to identify assumptions within the financial model and stress tested to identify assumptions are:</li> <li>activity volume</li> <li>activity volume</li> <li>incentive payment</li> <li>doctor rates per hour</li> <li>length of activity type (measured in minutes)</li> <li>Our summary findings are provided in tables that follows later part of this section</li> </ul>	Year 3 recast 6600 6600 6600 6600 768 6333 (137) (137) (137) (137) (137) (137) (137) (137) (137) (137) (137) (137) (137) (137) (137) (137) (137) (137) (137) (137) (137) (137) (137) (137) (137) (137) (139) (137) (137) (137) (137) (137) (137) (137) (137) (137) (137) (137) (137) (137) (137) (137) (137) (137) (137) (137) (137) (137) (137) (137) (137) (137) (137) (137) (137) (137) (137) (137) (137) (137) (137) (137) (137) (137) (137) (137) (137) (137) (137) (137) (137) (137) (137) (137) (137) (137) (137) (137) (137) (137) (137) (137) (137) (137) (137) (137) (137) (137) (137) (137) (137) (137) (137) (137) (137) (137) (137) (137) (137) (137) (137) (137) (137) (137) (137) (137) (137) (137) (137) (137) (137) (137) (137) (137) (137) (137) (137) (137) (137) (137) (137) (137) (137) (137) (137) (137) (137) (137) (137) (137) (137) (137) (137) (137) (137) (137) (137) (137) (137) (137) (137) (137) (137) (137) (137) (137) (137) (137) (137) (137) (137) (137) (137) (137) (137) (137) (137) (137) (137) (137) (137) (137) (137) (137) (137) (137) (137) (137) (137) (137) (137) (137) (137) (137) (137) (137) (137) (137) (137) (137) (137) (137) (137) (137) (137) (137) (137) (137) (137) (137) (137) (137) (137) (137) (137) (137) (137) (137) (137) (137) (137) (137) (137) (137) (137) (137) (137) (137) (137) (137) (137) (137) (137) (137) (137) (137) (137) (137) (137) (137) (137) (137) (137) (137) (137) (137) (137) (137) (137) (137) (137) (137) (137) (137) (137) (137) (137) (137) (137) (137) (137) (137) (137) (137) (137) (137) (137) (137) (137) (137) (137) (137) (137) (137) (137) (137) (137) (137) (137) (137) (137) (137) (137) (137) (137) (137) (137) (137) (137) (137) (137) (137) (137) (137) (137) (137) (137) (137) (137) (137) (137) (137) (137) (137) (137) (137) (137) (137) (137) (137) (137) (137) (137) (137) (137) (137) (137) (137) (137) (137) (137) (137) (137) (137) (137) (137) (137) (137) (137) (137) (137) (137) (137) (137) (137) (137) (137) (137) (137) (137) (137) (137) (137) (137) (137) (137) (137) (137) (137) (137) (137) (137) (137) (137)	Year 2         Annoch contract           Year 2         Forecast           4,381         Year 2           4,381         4,385           4,381         4,385           6,929         6,933           6,929         6,933           6,929         6,933           6,929         6,933           6,929         6,933           6,929         6,933           6,929         6,933           6,929         6,933           6,929         6,933           6,929         6,933           6,929         6,933           6,929         6,933           6,929         6,933           6,930         (3,177)           (1322)         (1355)           (1322)         (1355)           (1322)         (1355)           (1323)         (1355)           (1324)         (2,579)           (1325)         (2,579)           (1325)         (2,573)           (1325)         (2,573)           (1325)         (3,170)           (1325)         (3,170)           (1320)         (2,10%      (1320)         (3,22)	Kind     Yaar 1     Yaar 1       Koo     Forecast     For       Income     4.381     4.381       OOH contract     4.381     4.381       Dot contract     For       Contract     768       Practice income     600       Practice income     600       Chall Income     788       Cost of sales     788       Doctorst Fees     (3.177)       Medical Supplies     (3.177)       Others     5.923       Salaries and wages     (3.323)       Cost of sales     3.553       Others     3.553       Gross profit     3.553       Cost of sales     3.60       Cost of sales     5.10%       FiltDa     5.10%       FiltDa     5.10%       Cost of sales     5.10%       Cost of sales     5.10%       Cost of sales     5.10%       Cost of sales     5.10% <th< th=""></th<>
	45.8%	/U.U 45.8%	/U.U 45.8%
	3.4%	4.3%	5.1%
	50.9%	51.0%	51.0%
section			
Our surriniary invanige are provided in tables that follows later part of uns     contises	199	265	330
<ul> <li>Our cummon findings are provided in tables that follows later part of this</li> </ul>	(39)	(32)	(24)
<ul> <li>length of activity type (measured in minutes)</li> </ul>	238	296	355
<ul> <li>doctor rates per hour</li> </ul>	(579)	(573)	(206)
	(18)	(85)	(94)
troomics and the	(2,629)	(2,579)	(2,528)
<ul> <li>activity volume</li> </ul>	3,533	3,533	3,533
and cash flow. These assumptions are:	(16)	(68)	(38)
tested to identify assumptions which are most sensitive to Camidoc profita	(137)	(135)	(132)
We have considered the assumptions within the financial model and stress	(3,177)	(3,177)	(3,177)
Commentary		0,333	0,929
consider their impact to other assumptions in the Financial Model	780	780	780
Howard contract. However, management has not yet updated these and	600	600	600
e.g. increased income for District Nurse Messaging and cessation of John	768	768	768
metric). We also understand that there are recent changes in other contration	400	400	400
including activity volume, doctor rates and length of activity time (a produc	4,390	4,385	4,381
<ul> <li>Management has recently revisited certain assumptions made in the bid</li> </ul>			
used by Camidoc for the bid purposes	Forecast	Forecast	Forecast
of operating under the new OOH contract based on the 3-year Financial M	Year 3	Year 2	Year 1
<ul> <li>The table opposite shows the Company's forecast P&amp;L for the first to third</li> </ul>	Iract>	New OOH con!	Ļ
		100	

2 2010 Crisol Thornton LK LLP | KHS Canifer | 16 July 2010

#### Page 61

Projections for Year 1 to Year 3				
Forecast cash flow for Year 1 to		Year 3		
Forecast cash flow for Year 1 to Year 3 under new OOH contract	nder new 00	H contract		Commentary
	*		Mract>	<ul> <li>The table opposite shows the Company's forecast cash flow for the first to third</li> </ul>
	Year 1	Year 2	Year 3	year of operating under the new OOH contract based on the 3-year financial
6,000	Forecast	Forecast	Forecast	model used by Camidoc
Cash inflows				<ul> <li>The forecasts did not include consideration of openion halances (assets and</li> </ul>
OOH Contract	4,016	4,385	4,390	liabilities) as the timing of the commencement of the OOH Contract was
Incentive income	240	400	400	inknown Hence the forecast represents cash flow generation from the new
CHIP	768	768	768	diminant, hence the releast teplesents cash now generation monthle new
Practice Income	505	600	600	
Other	611	780	780	<ul> <li>In Year 1, Camidoc expects to experience a cash shortfall of £129k due to the</li> </ul>
Total receipts	6,140	6,933	6,938	assumption of cash collection and payment
Cash outflows				<ul> <li>The cash flow forecast opposite does not include payment for outstanding</li> </ul>
Doctors Fees	(2,938)	(3,177)	(3,177)	pensions liability
Salaries and wages	(1,837)	(1,871)	(1,905)	
PAYE	(634)	(207)	(521)	
Medical Supplies	(124)	(134)	(137)	
Premises Rent & Service Charges	(84)	(85)	(87)	
Telephone and travel costs (fuel)	(80)	(68)	(81)	
IT equipment	(160)	(163)	(166)	
IT Licenses	(40)	(41)	(42)	
Staff training and welfare	(41)	(46)	(47)	
Recruitment	(22)	(24)	(25)	
Membership fees and subscriptions	(2)	(2)	(2)	
Insurance	(46)	(20)	(20)	
Office Supplies	(28)	(30)	(30)	
Cars meintenance	(26)	(29)	(52)	
Board Meetings	(28)	(30)	(00)	
Marketing materials and website	(28)	(30)	(30)	
Consultation event	(10)	(10)	(01)	
Sundries	(41)	(45)	(45)	
Contingency	(69)	(69)	(69)	
Capital expenditure	(06)	(30)	(30)	
Total payments	(6,269)	(6,665)	(6,728)	
Net cash flow	(129)	268	209	
Sources : Management Nighthalten 2 Finandiai moder				
🗞 - 2010 Grent Themton UK LLP   NHS Camder   15 July 2010				83

Page 62

### Key assumptions

Key assumptions - income	- income			
Area	Assumptions for Year 1	Previous year's track record	Extent of sensitivity	GT comment
OOH contract <ul> <li>Activity volume</li> </ul>	<ul> <li>Total activity volume of 70,000 per the bid submission is made up of:</li> <li>Phone: 29,000 (41%)</li> <li>Clinic: 32,000 (46%)</li> <li>Home visits: 9,000 (13%)</li> </ul>	<ul> <li>Total activity in 2008 calendar year (the recent year with no impact of swine flu) was 88,880, made up of:</li> <li>Phone: 39,405 (44%)</li> <li>Clinic: 37,845 (43%)</li> <li>Clinic: 37,845 (43%)</li> <li>Home visits: 11,629</li> <li>(13%)</li> </ul>	<ul> <li>A 10% increase in activity volume will:</li> <li>volume will:</li> <li>in Year 1, i.e. doubling from the base case</li> <li>in Year 1, i.e. doubling from the base case balance by £320k at the end of Year 1</li> <li>A 5% decrease in activity volume will:</li> <li>decrease net profit by £117k in Year 1</li> <li>decrease cash balance by £107k at the end of Year 1</li> </ul>	<ul> <li>The results suggest that activity volume is a highly sensitive assumption to profitability and cash</li> <li>Lower activity volume is based on assumption that overall activity will reduce following initiatives around GP extended hours, walk-in-centres and GP led health centres</li> <li>Management's assumed types of activity is based on historical trends. However, we note the assumed ratio of clinic (46%) is higher than actual in 2008</li> </ul>
• Tariff	Unit price per activity           Unit price (£)           Phone           Phone           Above 29,001           Between 27,001-29,000           Below 27,000           Above 25,001           Above 25,001           Below 25,000           Below 25,001           Above 5,501           Home Visits           Above 5,500           Below 5,500	Based on Camidoc bid price	Not applicable	<ul> <li>The unit price set by Camidoc reflects management assessment of the complexity and time taken for activity type</li> </ul>

2010 Grant Threaton UK LLP 1: NHS Comdex 1:16 July 2010

## Key assumptions (continued)

Key assumptions	Key assumptions - income (continued)			
Area	Assumptions for Year 1	Previous year's track record	Extent of sensitivity	GT comment
• Incentive payment	<ul> <li>£400,000 income per annum</li> </ul>	<ul> <li>There were no incentive payment under the existing OOH Contract</li> </ul>	<ul> <li>Removal of incentive payment will:</li> <li>take Camidoc into loss position by reducing net profit by £396k in Year 1</li> <li>reduce cash balance by £236k at the end of Year 1</li> </ul>	<ul> <li>The assumed incentive payment is highly sensitive and critical to Camidoc profitability and cash</li> <li>Camidoc should assess the likelihood of meeting the criteria for incentive payment and consider taking mitigating actions in the event of non-compliance</li> <li>In addition, we understand from management that there is a risk of penalty of up to £200k per annum being imposed by the PCTs in the event Camidoc fails to meet the performance targets in accordance with the current terms for the new OOH Contract</li> </ul>
Other contracts <ul> <li>CHIP</li> </ul>	<ul> <li>£64,000 per month, equating to</li> <li>£768,000 per annum</li> </ul>	In line with FY10 turnover	<ul> <li>A 10% decrease in income is expected to result in a marginal impact to profitability and cash</li> </ul>	
Practice income	<ul> <li>£50,000 per month, equating to £600,000 per annum</li> </ul>	In line with FY10 turnover	<ul> <li>A 10% decrease in income is expected to result in a marginal impact to profitability and cash</li> </ul>	
Other income	<ul> <li>£65,000 per month, equating to</li> <li>£780,000 per annum</li> </ul>	<ul> <li>In line with FY10 turnover</li> </ul>	<ul> <li>A 10% decrease in income is expected to result in a marginal impact to profitability and cash</li> </ul>	

## Key assumptions (continued)

Area	Assumptions for Year 1	Previous year's track record	Extent of sensitivity	GT comment
Doctors' fees Doctor rates per hour	<ul> <li>Weekdays</li> <li>1900 hours to midnight: £62.70</li> <li>midnight to 0800 hours: £79.80</li> <li>Weekends</li> <li>0700 hours to midnight: £68.40</li> <li>midnight to 0700 hours: £79.80</li> </ul>	<ul> <li>The assumed rates are in line with the doctor rates applicable in May -June 2010 (before the recent increase from 1 July 2010)</li> <li>The rates are inclusive of 14% pension contribution by Camidoc</li> </ul>	<ul> <li>A 5% increase in doctor rates will:</li> <li>reduce £100k net profit in Year 1 or 30%</li> <li>reduce cash by £92k at the end of Year 1</li> </ul>	<ul> <li>The results suggest that doctor rates are highly sensitive to profitability and cash</li> <li>Management should model any future changes in doctor rates and assess the implication to the Company's profitability and liquidity position</li> </ul>
<ul> <li>Length of activity type (measured in minutes)</li> </ul>	<ul> <li>Phone: 10 minutes per call</li> <li>Clinic: 25 minutes per clinic visit (including 10 minutes call)</li> <li>Home visit (including 10 minutes call)</li> </ul>	<ul> <li>The assumed 10 minutes per call suggest the Company is assuming 6 calls per hour</li> <li>Based on activity data for 2009 and the benchmarking study by the Primary Care Foundation, the Company was operating at an average of 2 calls per hour</li> <li>Management considers the benchmarking data not to be a like-for-like comparator as it includes time taken by doctors undertaking face-to- face consultations and home visits</li> </ul>	<ul> <li>A 5 minutes increase in time per activity will:         <ul> <li>take Carnidoc into loss position by reducing net profit by £429k in Year 1</li> <li>reduce cash by £394k at the end of Year 1</li> </ul> </li> </ul>	<ul> <li>The results suggest that time per activity is highly sensitive and critical to Camidoc profitability and cash position</li> <li>Management should undertake detailed assessment of its productivity to identify areas where productivity can be improved</li> <li>Productivity indicators should be regularly monitored and reported together with action plans to address any adverse variance</li> </ul>

(2) 2010 Grant Thornton UK LLP | NHS Camiden 115 July 2010

Key assumptions (continued)

Key assumptions - expenditure	- expenditure			
Area	Assumptions for Year 1	Previous year's track record	Extent of sensitivity	GT comment
Expenditure <ul> <li>Salaries and</li> <li>wages</li> </ul>	<ul> <li>£211k per month, equating to</li> <li>£2.5 million per annum</li> </ul>	<ul> <li>£221k per month in FY10</li> </ul>	<ul> <li>A 5% increase in payroll will:</li> <li>reduce net profit by £126k in Year 1</li> <li>reduce cash by £124k in Year 1</li> </ul>	<ul> <li>Pay costs are largely fixed in nature and any incremental cost will broadly result in an equivalent reduction in profit and cash</li> <li>Management has stated that the current operational workforce (nurses, call handlers) is to remain broadly static due to previous investment made on human resources</li> </ul>
Other overheads	<ul> <li>£56k per month, equating to</li> <li>£674k per annum</li> </ul>	£62k per month in FY10	<ul> <li>A 5% increase in overheads is expected to result in a marginal impact to profitability and cash</li> </ul>	<ul> <li>Overheads are largely fixed in nature and any incremental cost will broadly result in an equivalent reduction in profit and cash</li> </ul>

© 2010 Grant Thomton UK LLP | NHS Camber 1: 16 July 2010


## Key assumptions (continued)

Area	Assumptions for Year 1	Previous year's track record	Extent of sensitivity	GT comment
<ul> <li>Collection</li> <li>OOH Contract</li> </ul>	<ul> <li>Monthly billings in arrears with collection within 30 days upon invoice</li> </ul>	<ul> <li>In line with the current OOH contract</li> </ul>		<ul> <li>The assumption appears in line with current contract terms</li> </ul>
Payment <ul> <li>Doctor fees</li> </ul>	<ul> <li>Monthly payment in the following 1 month</li> </ul>	<ul> <li>In line with FY10</li> </ul>		<ul> <li>The assumption appears in line with current cash pattern</li> </ul>
Salaries and wages	In the current month	In line with FY10		<ul> <li>The assumption appears in line with current cash pattern</li> </ul>

@ 2010 Grant Thomaton UK LLP 1 MHS Campen 1: 16 July 2010

ı





© 2010 Grant Thomaton UK LLP 1 NHS Camden 1 16 July 2010

## Governance Structure

Financial Control Environment	
Area of focus	Exception commentary
<ul> <li>Comment on the procedures adopted by the Board to ensure the effective management and control of the business</li> <li>The Company has an informal Board of Directors which includes executive and non-executive directors. Only 1 Executive and non-executive directors obtained from Companies House</li> <li>The split of directors is troughly equal between clinicians and non-clinicians. The between clinicians and non-clinicians. The Company's articles determine that there must be a majority of clinicians on the Board. This majority is currently one</li> <li>The Board is supported by sub-committees:</li> <li>Finance and Corporate Governance</li> <li>Information Management and Technology</li> <li>Each sub-committee is chaired by a non-executive director who is a non-clinician.</li> <li>There are a sub-set of working groups that support the Board including:</li> <li>Clinical audit</li> <li>Clinical audit</li> <li>Clinical audit</li> <li>Clinical audit</li> <li>Clinical audit</li> <li>Clinical audit</li> <li>Community and improvement</li> </ul>	<ul> <li>During FY10 the Board of Directors met on a quarterly basis. We understand that meeting frequency was the same in prior years</li> <li>The Company plans to hold meetings of the Board every dher month in FY11. In the months where a Board meeting is not due to be held, the Company plans to issue Directors with finance and performance information for service and comment to be held. The Company plans to issue Directors with finance and performance information for service and comment.</li> <li>Sub-committees to the Board have been used to deal with specific risks facing the Company. In response to a criteral SUI report in 2007, the Company used a Clinical Governance committee to address information in 2007, the Company used a Clinical Governance committee to address information meeting monthly. These concerns arose from a definiciation in the cash position of the Company in 2008</li> <li>The Company has a service improvement plan defined to deliver change. Actions to be taken to improve Board processes have been moted as: <ul> <li>Bean moted as:</li> <li>Company has a service improvement plan defined to deliver change. Actions to be taken to improve Board processes have the information currently presented to the Board and its committees.</li> <li>Define roles for every Board meeting being held infrequently in the past, this would suggest that there was a high format that is user-friendly. Aligned with meetings being held infrequently in the past, this would suggest that there was a high format that is user-friendly. Aligned with meetings held of the Board meeting in the first of a statutory director of Camidoc according to records from committee to complete this action in the first ording the complex that information in the Service improvement plan of time?</li> </ul></li></ul>

(2) 2010 Grant Thornton UK LLP 1: NHS Camulen 3: 16 July 2010

### Management team

Financial Control Environment	
Area of focus	Exception commentary
<ul> <li>Comment on the Board composition</li> <li>The split of directors is roughly equal between clinical and non-clinical staff</li> </ul>	<ul> <li>The current Board appears to be highly experienced within the NHS. This includes Board members with non-executive roles within other NHS organisations, including at a large London acute provider trust and a local primary care trust</li> <li>The Board has good local health economy connections, including with local GPs and commissioners</li> </ul>
<ul> <li>There is currently no substantive CEO appointment. It is hoped that this post is filled by January 2011. Currently one of the non- executive directors is filling this post on a part</li> </ul>	<ul> <li>Over time the Company has recruited non-executive directors to fill skill gaps within the organisation. In response to criticism in a SUI report issued in 2007 the Company recruited three non-executive non-clinical directors. This was to increase the corporate governance skill set of the Board of Directors to improve the governance arrangements of the Company. Historically, the Company has been clinically able at the Board level due to the strong doctor representation on the Board</li> </ul>
<ul> <li>time basis</li> <li>Board members have experience of the NHS both within the local economy and with other NHS organisations</li> </ul>	<ul> <li>During 2009 the Board first recognised that there may be a potential problem with cash flow. This could have led to the Company trading whilst insolvent. As a result of this, the Board established that there were weaknesses in financial controls (evidenced through late and inadequate reporting of financial information to the Board). An additional Board member with finance and audit experience was recruited with remit to improve the financial control environment of the Company</li> </ul>
	<ul> <li>The Board has recognised that they were over dependent on the previous CEO. This has led to the senior management team being under utilised. Also, the potential of the clinical workforce to play a role in wider service improvements has yet to be fully realised</li> </ul>
	<ul> <li>There is no current substantive CEO appointment. It is hoped that a CEO will be appointed on a permanent basis by January 2011. Currently one of the non-executive directors is filling this post on a part time basis. It is important that the Company considers the skill set of the CEO when making the appointment, especially with the changes expected within the NHS in the next 12-24 months</li> </ul>
	<ul> <li>Also it has been recognised that a substantive operational director may be needed. However, there are currently no plans in place to recruit such a person</li> </ul>
Comment on whether the Finance Department is fit for purpose The Company has a small finance team of	<ul> <li>The Company has a small finance team of two people. Both of these have been recruited in June 2010</li> <li>This represents an increase in numbers of the finance team. Furthermore, both recruitments have experience of using the Sage accounting system. The Company migrated to Sage in November 2009</li> </ul>
<ul> <li>two people</li> <li>A new Finance Manager was recently recruited who is working part-time on 3 days a week</li> </ul>	<ul> <li>Neither member of the finance team is an exam qualified accountant. However, there is a qualified accountant within the non-executive directors</li> <li>The Company should consider whether the finance team has the capacity and capability to deliver timely finance information to the Board in a format that the Board can use to understand the financial position of the Company</li> </ul>

C 2010 Grant Thermon UK LLP + NHS Campan IS July 2010

onment
l envire
contro
inancial
ш

# Reporting to the Board

Area of focus	Exception commentary
<ul> <li>Comment on quality of reporting to the Board</li> <li>The Company has recognised that improvements can be made in financial reporting. We have commented on this on the next page</li> <li>Clinical governance and performance reporting has been the focus on the Company, more so since a critical SUI report in 2007</li> <li>Since this report the Company has improved clinical outcomes and is recognised as a high quality OOH provider</li> <li>However, benchmarking reports suggest that the Company does not compare well with other OOH providers when reviewing productivity metrics</li> </ul>	<ul> <li>Board reporting packs are made on clinical performance and governance to the Clinical Governance committee and to the Board. These would cover quality and performance against standards and targets. A report is made to each committee meeting and the Board consider that the Company's clinical performance is effective. These reports were first made to the Board in 2008</li> <li>The Company has arrangements in place to review the productivity of individual doctors, for example through reviewing calls made on shift or patients seen in a shift. These reviews will be conducted on a sample basis</li> <li>The outcomes of these reviews will be reported to the Clinical Governance committee and action taken against individual doctors if they do not achieve desired productivity levels. However, this process does not appear to be integrated to give a Company-wide view on productivity levels. However, this process does not appear to be integrated to give a Company-wide view on productivity levels. However, this process does not appear to be integrated to give a Company-wide view on productivity levels. However, this process does not appear to be integrated to give a Company-wide view on productivity levels. However, this process does not appear to be integrated to give a Company-wide view on productivity levels. However, this process does not appear to be integrated to give a Company-wide view on productivity and clinical performance.</li> <li>Reports performed poorly against other OOH providers when using productivity metrics. Performance reports to the Board should build on the reported concerns and integrate finance, productivity and clinical performance.</li> <li>We note that in FY09 the Company saw activity levels increase significently due to swine flu. The Company was able to quantify increased costs as a result of swine flu following additional doctor shifts and resources to meet additional activity demand. This enabled the Company to seek additional tunding for this activity from the PCTs</li> </ul>

# Financial reporting

Financial Control Environment	
Area of focus	Exception commentary
Comment on the financial reporting arrangements of the Company	<ul> <li>The Company employs external accountants to produce year end accounts. Prior to the Company migrating to the Sage accounting system the external accountants helped produce management accounts</li> </ul>
<ul> <li>Historically, financial reporting has not been timely or presented in a clear way</li> </ul>	<ul> <li>Although management accounts were produced, the Board were not satisfied with the financial reports received by the Board. Criticisms included:</li> </ul>
<ul> <li>Actions have been developed to improve financial reporting, such as migration of financial data onto the Sage system and</li> </ul>	<ul> <li>Timeliness of finance reports. Often they were tabled at Board meetings rather than in advance of the meeting. Late tabling of finance reports would make it difficult for effective Board challenge and decision making on the Company's financial position</li> </ul>
<ul> <li>having more frequent Board meetings</li> <li>The finance capacity and capability has</li> </ul>	<ul> <li>Clarity of finance reports. Finance reports were often presented in a format convenient for the preparer, rather than giving the Board the information in a format they needed</li> </ul>
recently been improved, which gives some assurance that further improvements in the financial reporting arrangements can be	<ul> <li>Style of reporting. Cost centre reporting is only just being established in the Company. The Board do not have the information on the profitability of services or contracts. Therefore decisions on which services to provide are made on intuition rather than on evidence</li> </ul>
таде	<ul> <li>We understand that Sage has capacity for cost centre reporting. This will require costs and income to be accurately recorded within the Sage system so that the Board can more accurately report and manage on a contract by contract basis. For Board reporting to be timely, accounts will need to be closed down soon after each month end. Historically, month end accounts have not been closed down in a timely way</li> </ul>
	<ul> <li>FY11 will be the first full year that accounts will be prepared on the Sage system</li> </ul>
	<ul> <li>Historically, the Board has not had financial information sufficient to make operational decisions. Decisions on operations (e.g. cutting doctors fees, closing services at the Royal Free) have been made intuitively, rather than on evidence. Introducing cost centre accounting and service line reporting will provide the finance department with the information to make decisions based on service level performance</li> </ul>
	<ul> <li>Again, an investment in senior operational management will be key to driving productivity and profitability going forward</li> </ul>




# Audit arrangements

Financial Control Environment	
Area of focus	Exception commentary
Comment on audit arrangements <ul> <li>No internal sudit function as expected for a</li> </ul>	<ul> <li>Prior to FY09 the Company was subject to a limited assurance audit regime. This was due to turnover being below the threshold for a full audit</li> </ul>
small Company	<ul> <li>This changed in FY09 due to the increase in turnover above the audit threshold</li> </ul>
<ul> <li>External limited assurance audit until FY09 due to small size</li> </ul>	<ul> <li>Despite this the external auditors have not provided the Company with a written Report to those Charged with Governance. This is not unusual for an audit of a Company of this size</li> </ul>
<ul> <li>No adverse comments on the control environment</li> </ul>	<ul> <li>Discussions with management has established that an "except for" opinion was issued on the FY09 accounts. The "except for" was in respect of going concern due to the OOH contract not being renewed, but rather extended for a short period</li> </ul>
<ul> <li>"Except for" audit opinion on accounts due to</li> </ul>	<ul> <li>External audit of FY10 accounts expected to take place in July 2010</li> </ul>
going concern	<ul> <li>The external auditors did not comment adversely on the control environment of the Company</li> </ul>
	There is no internal audit function due to the size of the Company

<del>8</del>

Grant Thornton
0





# A. Letter of engagement



Our ref: GN / BN

NHS Carnden Sr Panczes Hospital 4 S: Panczas Way London NW1 0PE

For the attention of Peter Buckman

T +44 (0)20 7385 5161 F +44 (0)20 7184 4326 terrel.gas/4-thornton.co.uk

Granth Thronton UK LLP 30 Florescy Square Looden EC2P 2YU

Dear Stra

24 June 2010

Independent Business Review of Camidoc Limited, the Out of Hours Provider Service for NNS Camdon


#### Introduction

٣

- 11 Further to Liz Check's errail on 22 June 2010, we are writing to confirm our understanding of the work Grant Thousanot IX LT will made the set of the Independent Basiates Review ("IBR") of Canadot Limited, inc Out of Hours Trovider Stevice ("the Company") for N155 Canadar ("the PCL").
- 1.2 Thus letter, regenter with the ausched Appendix A of our standard terms and conditions sets out the basis on which Grant Thomton UK LLP, will provide the services set out below to your it also summatics the respective areas of responsibility of your directors and of outselver.

### 2 Scope of work


- 2.1~ We will prepare a report to provide an IBR of the Corrpany that cover the scope of work set our in Appendix B.
- 2.2 Our work may be based on internal management and external information. Where this is the case an audit caramataton of the management and external information and accounts is not request. The PPCT confirm hartwee keel have unserticised access to the books and records of the Company and the full co-operation of its directions and service management, who will keep us informed of any matters that they consider the relevant to not work.
- 2.3 The scape of our work will be limited both in terms of the areas of the business and operations which we review and the extent to which we review them
- 2.4 Our report will be in powerpoint format and addressed to the PCT.
- 25 During the course of the engagement we may show during of our report to you. This is done on the basis data they are subject to revision and all intension and no relines to bold be placed on a any data forcement without our proviments constant. A document semiant where for these purposes until it has been manually sugged by a Gazot Thomron UK LLP partner.



- 4.2 VAT and out of pocket expenses will be added to these frees at standard raves.
- 4.3 In the event that the engagement is terminated for any receive, other than completion, you agree to pay as a short for . The short for will be calculated as our actual time incared at the discoursed rates set out above up to the point at which the engagement is terminated.

#### Аквитриоть

- 4.4 Our fers are based on the following assumptions:
- ue will have disclored to us uit relevant accounting records and related information, and the information we require will be reliable and will be peovided to us without enduce debus.
- we will receive full co-operation from all relevant personnel at the Company and the PCT, and their other publicational advisors;
- there is no delay in the date we agree with you to commence out fieldwork;



Payment of fees

10

5.1 52 ۲ň ۱n

not to

.

5 7

© 2010 Grant Thornton UK LLP | NHS Camden | 16 July 2010

Page 3

the engagement, or,

Other matters

~

Timetable


ø

29


Page 4

(4)	Appendix A	These advisorul areas and conductors of waggmont should be read again to which the neuroparticity factor frame Goord Thomatan UK. 113 – stabil contrafts the aggregament so which they make (the "supported tette). 1 — LINTTED LLANTLATY & ARTIVEMENTS.	11 Gate Theorem (2): L22 In structured is a Formal ball by presenting on structure with PC Learned Landsher Formendly- to 2020 Molecular appearance of the CLOCATC and with a separat data. The CLOCE Theorem Structure Landsher ANA L222 Videous Endowed DCCATC and with a structure of the CLOCATC Developer of the Analysis of the Analy	VERFICATION The upper at two works are not not proportion han the walk means comme threasandle well proper and we can approximately in pranet advances to decry the upper pranet approximation and the upper pranet approximation of the upper pr	23 Our reveal of the affines of the Camptan will not consider an subtin a scontinuer with Auditing foundation and the foundation and will be camedian for the camedian for a subtin of the camedian for the subtin of the camedian for the subtin of the camedian for the camedian	2. An imposability the features and the waveprism muchiculing yest transit a relativity that of the derivative of the derivative and the intervention meaning dispertition was been associated as the derivative and the derivative meaning dispertitive and such that the derivative meaning dispertitive and such that derivative and the derivative meaning dispertitive and such that the derivative and the derivative and the derivative and the derivative meaning dispertitive and such that the derivative and	<ol> <li>LIMITATION OF LIMILITY</li> <li>The uppose fields of the first symptome strain and the logistics of first on it is not obsergate from the obsergate of the first symptome strain and the logistic of the first symptome strain and the logistic of the symptome strain symptome strain and the symptome strain strain symptome strain symptome strain strain</li></ol>	33 For start properties of the comparative terr shift in the Dimensional terr spin start and the start of comparative terr shift in the Dimensional Start	33. When dome a researchair we dathware the part of labely special in prograph 11 of the accordence of a barren as the accordence of a barren and a special in the accordence of a barren and accordence and accordence of a barren and accordence and accordence of barren and accordence an	14 Is represented with encircule with additional subsciences U(K), L2 V (Mu). That ID encorption in the contrast per Color Additionation of the processor of	CLIMS 5. Nu spar note in long star forman a metric of visus of large degree and direct startward in the transmission of the environment of the spar note in long startward in the sparse of visus of the sparse of direct startward of the sparse of the product of the sparse of the sparse of the product of the sparse of the product of the prod	Paga 6
£			45		a ).e-a (				÷		-	
	Industriance Makeways Reviewe of the Dut of Heals Provide Bendon for N45 Gampen	approprinte safeguards discussed If it is not possible to pur sporopriate safeguards in place, eriber: party proj termunate this engagement.	10 Additional forms and conditions of engagement 10.1 Our report is confidenced and will be prepared exclusively for the PCT with a copy to the directors. It should not be used, reproduced or exercited in which car any purpose without our watchen coarsent Such consent will only be given after full consideration of the aretumetances at the time.	J0.2 The additional terms and confitorist included an Appendix A to this letter apply to this engrgement as if they were set out in this letter. They should be read and understood in conjunction with this letter as they foun an unportant and integral part of the overall terms of engingement.	11 Acceptance of terms 11 Date spred, his spreament/contract with you sets out the entire terms spreed between the	purruss selations to this surgagement/contract and supersedues all previous traprasentations, warranos and terms (whether in waizing or moly previous) trable between the parties. Any enroutions and solitonic and successions to this agreement to this note be effective turbles in writing and signed by a duly authorized representative of each party.	11.2 We should be grateful if you would confirm our notestanding of your instructions and your agreement to the terms of this latter, including these contained in Appendices A and B by signing and retimming the enclosed copy of this latter	Yours farthfully	GRANT THORNTON UK LLP	1 črnu ač engagranent acknowledged and agreed by:	sagned I the Manuel and Date. 124, 200 for fright	≷ sept

© 2010 Grant Thornton UK LLP 1 NHS Camden 1 16 July 2010



C 2010 Grant Thornton UK LLP 1 NHS Camden 1 16 July 2010



© 2010 Grant Thomash UK LLP 1 NHS Camben 1 16 July 2010

Page 79

1 Page 12 We will report interacts of any recent units qualiferators We will report on auffir management iteracy instact by the Compary's induces in this last 12 models by summaring the key point, indicided will step that management have acken to obterea the inters. 6.1 Based can our discussions with the Company's management and our work on the projections as set out above, we will provide a high level constronuty on management's tranegy to meet the Company's budget for the 3 years andmg 31 Meeth 2011. 7.1 Based toddy on our intervetor with the management team daming the course of tast work, are well provide doterrotion, if detecting to ally streamed works are well provide doterrotion, if detecting the streamed in our wellatestes of the management team of the Company. We will common in our report (on areas where additional transition correction may be required, if referent and appendix on areas where additional transition correction courses. We will summarise the concert type and ownership structure of the Company (fra the averbace of dotty kgai the difference may he required in this sure). Appeora & Strategy 3 2 • -3.2 We still statifies the projections for each of the years ending 31 March 2013 Spredia and Janu, Januera extension that Pow, and and weating equivaly by reconstraing on key underparating assumptions. We will analyze and memory on the following: a futurest reveaux and ranges for anyoing and memory on the following: a futurest reveaux and ranges for anyoing and memory and the componentation ending and ranges of them. Consumers we also servered herebyer of LPHTLA and such from 11 March 2010 at 31 March 2013 3.4 Far thratenesses of doubts we will not return the raisialization un zastangaparies in expect of sair nature multiplets included in the provension. We all reprach vulnezabilitus and upaides to the projections, and comment on the terruths for of the projections to risingles to undefining assumptions and re-traites. We will test usy securitoed forecests for convert actinghistion and command thankon. We will consider magning actions which to manycross in the even of underperformance, is advice preactions and the cost and transf for implementation. We will surples the modelly outh potntion and liquidity in the internation was carded 31 Martin 2014, actioning structure on postcores. We will consider the Company, founding expansions and respects listsh feedbins based on the processors and entertainty analytic discores. 51 High level comment pauso an dinexision with carruportant of the Company on the carreet function overship an plate. We will retinitative shift comments on areas of encours arband functional transcolar. E al and pical remove of or cicente, corporer core, ceptul expenditure and cost samp instative (south mphemomet and any further phanod;
 cost samp matteries of any
 conversion of EHTIDA to pash, in the one-way of the cash profile of any We will samples the extrusted surpuse of loss of a key cheme, inducting the existing of other servects if a constant was so be trail We will comment on factors funding requirmants that could be needed, in the exert of velocatalities to the prejections We will stady the resolvement in reserves such that dissibilitations at the final series year and ed 31 March 2010 An product is We will complet uses for exportences at the costeri ferminal costrol corresonances soler the legit level docution. treatming on the working opend requiring in these matrices Flaquedal control cardimentant citori lanunque Cash Row and Rquidity screen.thry
 multiplical r contractor

3.3

ci te iii T

4

3

57 3

ю

2 2010 Grant Thornton UK LLP 1 NHS Camben 15 July 2010



# B. Principal sources of information

In conducting our work we held discussions and/or exchanged correspondence with the following individuals:

## Camidoc Limited

## Leadership team

- James Hood, Interim Chief Executive
  - Dr Mayur Gor, Executive Director
    - Mary Efford, Chair
- Mariette Davies, Finance and Corporate Governance Committee
- Michael Golding, former Chief Executive

## Management team

Stephen Grant, part time finance manager

## NHS Camden

Mike Gill, Project Manager

## Ineum Consulting

Morag Inglis, Senior Manager

@ 2010 Grant Thoman UK LLP 1 NHS Canden 1 15 July 2010

Appendices

# C. Monthly cash flow forecast from July 2010 to December 2010

m hilv to December 2010 assuming new OOH contract start date of 1 October 2010 ah flam far Sum

		Jul-10 Forecast by weeks	veeks		Jul-10	Aug-10	Sep-10	Oct-10	Nov-10	Dec-10
£'000	Week 1	Week 2	Week 3	Week 4	Forecast	Forecast	Forecast	Forecast	Forecast	Forecast
Cash inflows										
OOH Contract - old contract	9	253	•	•	258	406	406	406	9	1
OOH Contract - new contract		•	0	•		•		451	451	451
CHIP		64		,	64	64	64	64	64	64
Practice Income		20	20	10	50	50	50	50	50	50
Other	0	1440	12	CN	14	14	14	14	14	14
Total receipts	9	337	32	12	387	534	534	985	579	579
Cash outflows										
Dactors Fees	(3)	8	(270)	2	(273)	(270)	(270)	(270)	(270)	(270
Doctors' pension contribution	•		•	•		(120)	(120)	(120)	(120)	(120
Salaries and wages	(156)		•	(130)	(286)	(140)	(140)	(140)	(140)	(140
PAYE		8	(20)		(22)	(02)	(20)	(02)	(02)	02)
Staff pension	·			(25)	(25)	(25)	(25)	(25)	(25)	(22
Medical Supplies	(0)	(9)	•	(9)	(12)	(12)	(12)	(12)	(12)	(12
Premises Rent & Service Charges	(2)	•		,	(2)	(23)	(18)	i i	•	
Telephone and travel costs (fuel)	(1)	(0)	(£)	(0)	(8)	(2)	(2)	E	(2)	E
IT equipment	•			•	•			(30)	•	
IT Licenses				•	,	•		(8)		
IT Support/Development	(24)	•	,	(2)	(24)	(25)		•	(25)	•
Staff training and welfare	,		(2)	•	(2)	(2)	(2)	(2)	(2)	9
Recruitment		20	(9)	1	(9)		۰		,	,
Professional membership fees and subscriptions		÷	ı	(2)	(2)	(2)	(2)	(2)	(2)	2
Insurance	(1)	8	•	(2)	(8)	(3)	(2)	(3)	(3)	(3)
Office Supplies	(0)	•	(2)	•	(4)	(3)	(2)	(3)	(3)	3
Cars maintenance		8	(2)	•	(2)	(2)	(2)	(2)	(2)	2
Board Meetings		٠		E	(1)	(1)	(1)	(1)	(I)	Ð
Legal/Professional/Accounting	(5)	•		•)	(2)	(2)		(2)	(2)	(2)
Marketing materials and website	(2)	(0)	(0)		(2)	(1)	(1)	(1)	(1)	(1
Total payments	(197)	(8)	(360)	(166)	(729)	(707)	(675)	(697)	(684)	(659)
Net cash flow	(181)	330	(328)	(154)	(342)	(621)	(141)	288	(105)	(80)
Opening cash balance	528	337	667	340	528	186	13	(128)	161	56
Closing cash balance	337	667	340	186	186	13	(128)	161	56	(24)



# D. Factual accuracy confirmation letter

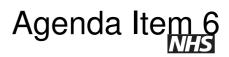
IS July 2018 Greet Threated Bill Bill Bill Bill Bill Bill Bill Bil	trender of the New man Miles Ne	teratoria Rayona of the Lastepandrate Rumineru Rochew of Camisbot Linchted	We have read the report on Caracidor Limited prepared by Gmar Theorizon UK LLP dated 14 July 2010 and confirm the following: 	<ul> <li>We der zon ans zu ein auf annammen inkommen andere einen anteren.</li> <li>oppunzet and representations, which have been starbulard to perform referred to in the report, are properly starbulard to those persons.</li> </ul>	אנונים לבוואי לאישים איירואידי אפורנאים לאוראס Dance151uty בעורס	Kor and on behal for the Brand of Dinations Catalidee: Limited	

2: 2010 Grant Thomson UK LL<sup>B</sup> + NHS Camber 1 16 July 2010

3

E

8



NHS NORTH CENTRAL LONDON	<b>BOROUGHS</b> BARNET, CAMDEN, ENFIELD, HARINGEY, ISLINGTON <b>WARDS:</b> ALL					
<b>REPORT TITLE:</b> Barnet, Enfield and Haringey Clin	ical Strategy					
<b>REPORT OF:</b> Rob Mack, Joint Health Overview an	d Scrutiny Committee Support Officer					
FOR SUBMISSION TO: North Central London Joint Health Overview & Scrutiny Committee	DATE: 31/10/11					
<b>SUMMARY OF REPORT:</b> Attached is the Secretary of State's letter regarding (IRP) recommendations and decision on the Barnet Strategy, along with the IRP's recommendations to	, Enfield and Haringey Clinical					
CONTACT OFFICER: Rob Mack Joint Health Overview and Scrutiny Support Officer Haringey Council						
RECOMMENDATIONS: The Committee is asked to note:						
The recommendations from the Secretary of State's and the IRP report.						
The JHOSC will be looking at how these areas can on 14 <sup>th</sup> November. The purpose of this meeting is to implementation.						
Rob Mack, Joint Health Overview and Scrutiny Con <b>DATE: 31/10/11</b>	nmittee Support Officer					

This page is intentionally left blank

From the Rt Hon Andrew Lansley CBE MP Secretary of State for Health



POC1 625192

Councillor Alev Cazimoglu Chair, Health and Wellbeing Scrutiny Panel Enfield Council Scrutiny Services PO Box 50 B Block Civic Centre Silver Street Enfield EN1 3XA Richmond House 79 Whitehall London SW1A 2NS

Tel: 020 7210 3000 Mb-sofs@dh.gsi.gov.uk

1 2 SEP 2011

Comillor Cazimoglu,

#### BARNET, ENFIELD AND HARINGEY CLINICAL STRATEGY ALTERNATIVE PROPOSALS REPORT AND REFERRAL FROM ENFIELD COUNCIL AND INITIAL INDEPENDENT RECONFIGURATION PANEL ASSESSMENT

Further to your Scrutiny Panel's referral letter of 20 February 2011 and your Council's report and supporting documents of 14 April 2011 concerning the Barnet, Enfield and Haringey Clinical Strategy, I asked the Independent Reconfiguration Panel (IRP) for its advice on this matter.

The Panel has now completed its initial assessment and shared its advice with me.

A copy of the Panel's initial assessment is appended to this letter.

The Panel will publish its advice on 12 September 2011 at www.irpanel.org.uk

In order to make a decision on this matter, I have considered the concerns raised by your Scrutiny Panel, the contents of your Council's report to me and have taken into account the IRP's advice.

#### Grounds for referral by Enfield Council's Health Scrutiny Panel

Essentially, your referral to me was made on the grounds that:

- the four key tests designed to build confidence within the service, with patients and communities have not been met; and
- the variation to the provision of local services is not in the best interests of the residents of Barnet, Enfield and Haringey.

I will now take each of the points you have raised in turn and set down undercover of this letter my response to your Council's report to me of 14 April 2011 in the context of the Panel's advice to me.

#### The four tests for service change

I know we all share a commitment to improving health and healthcare.

Where this requires change in the configuration of services, I believe the local NHS in conjunction with its partners needs to lead these processes to build confidence within the service and with the patients and communities we all serve.

As an integral part of its assessment, the Panel considered the documentation provided by NHS London regarding its application of the four tests to the BEH clinical strategy.

This consideration was taken in the context of the relevant guidance to the NHS and that the four tests are being applied retrospectively in this case.

In the Panel's opinion, the process appears to have been robust and the consideration of the evidence compiled thorough and well balanced.

The Panel acknowledges that sections of the clinical and wider community in Enfield are unhappy with aspects of the proposals that will see some services consolidated away from Chase Farm.

The Panel goes on further to say that was always the case and remains so. Nevertheless, the Clinical Strategy is designed to best meet the needs of the wider population across the whole of Barnet, Enfield and Haringey.



Representations seen by the IRP from Haringey GP commissioners and councillors in Barnet and in Haringey have stressed this point.

#### Proposals not in the best interests of the local NHS

As part of its initial assessment, the Panel also looked closely at the impact of the proposed changes under the BEH clinical strategy, and how these might affect local patients.

The Panel is clear that the case for change is the right one. No viable alternative clinical proposals have been put forward since NHS London undertook its own assurances against the four tests for service change, taking into account current and prospective patient choice (a key component of those four tests).

I understand the local NHS believes the drivers for change under the BEH clinical strategy are centred on getting the best outcomes for patients across both primary and secondary care with the development of primary care services already having been introduced in each of the boroughs of Barnet, Enfield and Haringey.

#### Future of Enfield hospital (report from Enfield Council)

At our meeting on 10 March 2010, I offered the Local Authority, GP commissioners and the local NHS the opportunity to work up alternative proposals against the current BEH clinical strategy.

Your report to me of 14 April 2011 sets down ten recommendations, which are not as I am sure you will agree alternative clinical options for service change.

Your report says, "at this time, the Council states Enfield GP Consortium is unable to offer any guide to what is their preferred option.

Instead, the Council believes Enfield GPs will simply support any decision I as Secretary of State for Health might take and do not want to support any particular options in advance of that decision".

Further, your report goes on to say, "we [Enfield Council] believe there is no single alternative option to the BEH clinical strategy that will deliver viability, but that I as Secretary of State for Health, following the Council's ten recommendations, can achieve clinical safety, meet local taxpayers' demands and secure long term viability.

In its advice to me, the Panel states that the report submitted by your Council understandably highlights local concerns and calls for a retention of the status quo with a similar level of clinical services at North Middlesex and Chase Farm as at present.

However, it does not, in the Panel's view, provide any credible alternative to the current proposals or address the increasing and real concerns about the safety and sustainability of current services that underpin the clinical case for change.

I am sure you will agree with me that the safety of patients is paramount.

This is one of the reasons why I believe that in supporting the Panel's advice, the case for change should proceed.

I believe that any further delay to implementing change may be detrimental to patients and the services they access.

#### **Initial IRP advice**

Essentially, the Panel believes your Scrutiny Panel's referral is not suitable for full review.

I support the Panel's advice to me in full.

I am satisfied the IRP's advice on this important issue is in the interests of the local health service and I do hope your Committee will continue to work with local NHS partners in the best interest of patients.

#### Next steps

Having covered off issues concerning the IRP, I will now turn to the important themes of organisational change and the future commissioning of acute hospital services for the Barnet, Enfield and Haringey geography.



#### **Organisational change**

In accepting the Panel's advice, I am today writing separately to NHS London to issue a direction using the powers in section 8 of the NHS Act 2006.

I am directing NHS London to work with Barnet and Chase Farm Hospitals NHS Trust and North Middlesex University Hospital NHS Trust to assess the feasibility of transferring Chase Farm Hospital to the North Middlesex University Hospital NHS Trust with a view to ensuring this happens if the assessment of the merits of doing so supports this.

I have asked NHS London to report back to me with the findings of its feasibility study no later than 16 December 2011.

#### **Future commissioning arrangements**

I have discussed issues of organisational change and future commissioning arrangements with NHS London.

It is clear to me the most effective way to deliver services will change over time.

For example, as new models of service delivery for urgent and emergency care networks are brought forward, clinical techniques and new approaches to clinical staffing and IT are developed and the needs of the local population change.

I believe it is right that if in future, local Clinical Commissioning Groups assess that a need for services at Chase Farm is unmet, then it will be within their gift to commission new services on that basis.

As part of any new local management structure following future organisational change, I would in any case expect that organisation to review its future clinical service provision to ensure it meets the needs of its local population.

I am copying this letter to:

Dame Ruth Carnall, Chief Executive, NHS London

Dr Peter Barrett, Chair, Independent Reconfiguration Panel Councillor Doug Taylor, Leader, Enfield Council

Baroness Wall, Chair, Barnet and Chase Farm Hospitals NHS Trust Mark Easton, Chief Executive, Barnet and Chase Farm Hospitals NHS Trust

David Hooper, Chair, North Middlesex Hospitals NHS Trust Clare Panniker, Chief Executive, North Middlesex Hospitals NHS Trust Councillor Gideon Bull, Chair, North Central London Joint Health Overview and Scrutiny Committee

Councillor Dilek Dogus, Cabinet Member for Health and Adult Services, Haringey Council

Councillor Helena Hart, Public Health, Barnet Council John Lynch, Chair, Enfield LINk

Paula Khan, Cluster Chair, NHS North Central London Caroline Taylor, Cluster Chief Executive, NHS North Central London

ANDREW LANSLEY CBE



6<sup>th</sup> Floor 157-197 Buckingham Palace Road London SW1W 9SP

The Rt Hon Andrew Lansley CBE MP Secretary of State for Health Richmond House 79 Whitehall London SW1A 2NS

8 July 2011

Dear Secretary of State

#### REFERRAL TO SECRETARY OF STATE FOR HEALTH Enfield Council Health Scrutiny Panel Barnet Enfield Haringey Clinical Strategy

Thank you for forwarding copies of the referral letter and supporting documentation from Cllrs Mike Rye and Christine Hamilton, Chair and Vice Chairman, Enfield Health Scrutiny Panel (HSP). NHS London provided initial assessment information. Letters were also received from Nick de Bois MP and David Burrowes MP and from Mr Kierran McGregor, Secretary, *Save Chase Farm*. A list of all the documents received is at Appendix One.

The IRP has undertaken an initial assessment, in accordance with our agreed protocol for handling contested proposals for the reconfiguration of NHS services. The IRP considers each referral on its merits and its advice in this case is set out below. **The Panel concludes that this referral is not suitable for full review.** 

#### Background

Between June and October 2007, Barnet, Enfield and Haringey PCTs undertook public consultation on proposals for changes to local healthcare services, in particular the distribution of services between Barnet, Chase Farm and North Middlesex Hospitals. The proposals related to a wide range of existing hospital-based services including accident and emergency services, inpatient and day surgery, maternity and paediatric services. The proposals would also allow for the strengthening of local primary and community services, including the creation of new primary care centres for diagnostic and outpatient services.

The public consultation document, *Your health, Your future, Safer Closer Better,* set out two options for a future model of services:

- Planned Care is concentrated on the Chase Farm site
- Chase Farm becomes a community hospital

The Joint Scrutiny Committee of the London Boroughs of Barnet, Enfield and Haringey and the Hertfordshire County Council responded to the consultation in October 2007 expressing

Independent Reconfiguration Panel Tel: 020 7389 8045/6 E Mail: <u>info@irpanel.org.uk</u> Website: <u>www.irpanel.org.uk</u>



major concerns about the deliverability of the proposed changes and stating that it was unable to support either option.

The Barnet Enfield and Haringey Clinical Strategy Project Board responded to the Joint Scrutiny Committee's concerns in November 2007. In the same month, the Project Board advised the Boards of the Barnet, Enfield and Haringey PCTs that Option 1 was its recommended option. The three PCT Boards met on 11 December 2007 and accepted the recommendation.

At its meeting in January 2008, the Joint Scrutiny Committee considered the PCTs' decision and referred the matter to the Secretary of State for Health on 31 March 2008. Following an initial assessment, the IRP undertook a full review of the proposals - known as the Barnet Enfield Haringey (BEH) Clinical Strategy - and submitted its report to the Secretary of State on 31 July 2008. The Panel concluded that change was essential to ensure high quality health services for local people. It supported the proposals but made sixteen recommendations, that must be adhered to, to ensure safe, sustainable and accessible services. The Panel supported proposals for the centralisation of A&E services and consultant-led maternity care at Barnet and North Middlesex Hospitals, an urgent care unit and planned care based at Chase Farm Hospital and endorsed the intention to improve primary care services throughout the locality. The Secretary of State for Health accepted the IRP's advice in full on 4 September 2008.

Since the Secretary of State's decision in 2008, work has continued to implement the BEH Clinical Strategy. Developments to primary care services have been introduced in each of the boroughs of Barnet, Enfield and Haringey. Urgent Care Centres have opened at Chase Farm and North Middlesex Hospitals and walk-in centres in Finchley and Edmonton (though the latter is due to reduce its opening hours from 1 October 2011). Some clinical services have been consolidated within Barnet and Chase Farm Hospitals NHS Trust and North Middlesex University Hospital NHS Trust.

Implementation of the BEH Clinical Strategy was halted in the summer of 2010 when a moratorium on all significant service changes was introduced pending review against four tests for service change identified by the Secretary of State. *The Revision to the Operating Framework for the NHS in England 2010-11* and a letter to the NHS dated 29 July 2010 from the NHS Chief Executive on service reconfiguration provided guidance on how this should be approached.

A Strategic Co-ordination Group (SCG) – comprising representatives from relevant local authorities, LINks, local GPs, acute trust clinicians and PCTs - was formed to assess the BEH Clinical Strategy against the four tests and to report to a London-wide review panel (that included external input and membership) established by NHS London. The SCG commissioned UCL Partners to provide an independent analysis of whether the four tests had been met. It also convened a Clinical Review Panel to review the clinical evidence for the service changes envisaged in the BEH Clinical Strategy and to ascertain whether any change in circumstance or evidence had taken place in the three years since the original consultation.



The SCG met on 30 November 2010 to consider the evidence provided by UCL Partners and others. It agreed with the Clinical Review Panel's conclusion that the case for change had increased since 2007. The SCG submitted its report to NHS London on 6 December 2010 concluding "that the balance of evidence and stakeholder views is in favour of the Strategy. We have reached a consensus and would wish to recommend to you [NHS London] that, from the evidence provided to us, the four tests laid down by the Secretary of State...have been met."

The NHS London review panel affirmed that the materials submitted by the SCG reflected a true assessment and that on balance the tests had been met. On 26 January 2011, a Board meeting of NHS London confirmed that the BEH Clinical Strategy had met the four tests and noted the implication of its decision that implementation of the Strategy would recommence.

Prior to this, Enfield HSP met on 24 November 2010 to consider its own view of the application of the four tests and on 26 November 2010 wrote to the Chair of the BEH Coordination Group to advise that in the HSP's view the tests had not been met. HSP members met representatives of UCL Partners on 19 January 2011 to discuss its findings and requested further information, which was provided on 28 January 2011. At a meeting on 1 February 2011, Enfield HSP resolved to refer the BEH Clinical Strategy to the Secretary of State.

On 10 March 2011, the Secretary of State met a cross-party delegation of local MPs and Enfield councillors to discuss the BEH Clinical Strategy. At the meeting, the Secretary of State invited local stakeholders to submit to him alternative options to the Strategy. Enfield Council submitted a report, *Future of Enfield Hospitals: Report to the Secretary of State for Health*, on 14 April 2011.

The Secretary of State sought initial assessment advice from the IRP on 11 May 2011 requesting that the Panel's advice should incorporate the IRP's views about NHS London's application of the four tests in this case and the contents of the report submitted by Enfield Council. The Secretary of State also requested that, in considering options for service change, the Panel's advice should not be restricted by current organisational boundaries.

#### **Basis for referral**

The HSP's letter of referral of 20 February 2011 states that:

"On Tuesday 1 February 2011 Enfield Health Scrutiny Panel agreed to exercise its power of referral to the Secretary of State for Health pursuant to Section 7 of the Health and Social Care Act 2001.

> Independent Reconfiguration Panel Tel: 020 7389 8045/6 E Mail: <u>info@irpanel.org.uk</u> Website: <u>www.irpanel.org.uk</u>



The Health Scrutiny Panel noted the decision of NHS London at their Board meeting on 26 January 2011 to recommend that the Barnet Enfield and Haringey Clinical Strategy had met the four new tests for reconfiguration based on the BEH Strategic Co-ordination Group's assessment and that the BEH strategy should recommence.

The Health Scrutiny Panel considers that the four key tests designed to build confidence within the service, with patients and communities have not been met and is referring the matter as the proposed variation to the provision of services is not in the best interests of the residents of Barnet, Enfield and Haringey."

#### **IRP** view

The Panel notes:

- Guidance on the application of the four tests for service reconfiguration was issued to the NHS on 29 July 2010 (letter from Chief Executive of the NHS in England, Gateway ref 14543)
- Following the issue of that guidance, NHS London, together with the local NHS, has put in place a robust process for the assessment of relevant reconfiguration schemes and conducted a thorough retrospective assessment of the BEH Clinical Strategy against the four tests that incorporated external input
- Enfield HSP, at its meeting on 24 November 2010, concluded that the four tests had not been met this conclusion was reached without reference to the detailed analysis conducted by UCL Partners which was not available until 1 December 2010 (after the deadline by which stakeholders had been asked to respond)
- Further to a meeting with UCL Partners, on 19 January 2011, Enfield HSP remained unconvinced that the tests had been met
- Since the Secretary of State's invitation to local stakeholders to submit alternative strategies (at the meeting of 10 March 2011), no new evidence has been presented that constitutes a substantive alternative to the BEH Clinical Strategy
- The Clinical Review Panel, in offering its advice to NHS London, concluded that "the clinical case for change has in fact increased over the past few years"
- A Strategic Options Appraisal prepared by Barnet and Chase Farm Hospitals NHS Trust (dated 14 January 2011) set out a contingency plan should the BEH Clinical Strategy not be approved for continued implementation the options considered by the Trust in the paper are not in preference to the original strategy, nor has their impact been assessed against the needs of the overall population in Barnet, Enfield and Haringey
- Representations made to the IRP by Enfield MPs have suggested that changes to the existing organisational structures of local hospital trusts could facilitate better options for services serving Enfield residents
- Because of the locations of the hospitals, the services they provide and the populations they serve, collaboration across PCT and local authority boundaries is essential to deliver any major change
- Enfield HSP, in its letter of referral of 20 February 2011, states "It is our view that primary care must be in place and seen to be working before withdrawal or changes occur at the [Chase Farm] hospital"



#### Conclusion

The IRP offers its advice on a case-by-case basis taking account of the specific circumstances and issues of each referral.

In requesting initial assessment advice from the IRP, you asked that the Panel incorporate views about NHS London's application of the four tests in this case and the contents of the report submitted by Enfield Council. You also requested that, in considering options for service change, the Panel's advice should not be restricted by current organisational boundaries.

The Panel has considered the documentation provided by NHS London regarding its application of the four tests to the BEH Clinical Strategy. This consideration is in the context of the relevant guidance to the NHS and that the four tests are being applied retrospectively in this case. In the Panel's opinion, the process appears to have been robust and the consideration of the evidence compiled thorough and well-balanced. It is true that sections of the clinical and wider community in Enfield are unhappy with aspects of the proposals that will see some services consolidated away from Chase Farm Hospital. That was always the case and remains so. Nevertheless, the Clinical Strategy is designed to best meet the needs of the wider population across the whole of Barnet, Enfield and Haringey. Representations seen by the IRP - from Haringey GP commissioners and councillors in Barnet and in Haringey - have stressed this point.

Serious concerns have also been raised about the implications of not completing the implementation of the strategy for services at the North Middlesex Hospital following its refurbishment under a PFI scheme. Indeed, Enfield Council itself agreed a motion in November 2010 that no decisions should undermine the quality and viability of the North Middlesex Hospital. The adverse service and financial consequences of a change in direction at this stage are a legitimate concern that would be felt by residents of Enfield and Haringey. The report submitted by Enfield Council understandably highlights local concerns and calls for a retention of the status-quo with a similar level of clinical services at North Middlesex and Chase Farm Hospitals as at present. However, it does not, in the IRP's view, provide any credible alternative to the current proposals or address the increasing and real concerns about the safety and sustainability of current services that underpin the clinical case for change.

The status quo has real downside risk in terms of the current safety and sustainability of local services. The ongoing safety and quality of these services must be the highest priority for all concerned. The implementation of the BEH Clinical Strategy requires close coordination of effort across two providers. Representations made to the IRP have suggested that the needs of Enfield residents might be better served by the separation of the Barnet and Chase Farm NHS Trust allowing for the creation of a new foundation trust comprising North Middlesex and Chase Farm hospitals. The IRP was not presented with evidence to assess the possible benefits of this organisational change on service configuration. It is for local commissioners and providers of the services to explore this matter further, under the guidance of NHS London, to establish how it might help deliver the safe and sustainable services that local residents need. For reasons of clinical risk management, effective

Independent Reconfiguration Panel Tel: 020 7389 8045/6 E Mail: <u>info@irpanel.org.uk</u> Website: <u>www.irpanel.org.uk</u>



engagement of all relevant parties and financial viability, these issues should only be explored within the existing framework for implementation of the BEH Clinical Strategy.

The IRP does not consider that a full review would add any value in this instance. There are no new substantive proposals or decisions to be reviewed. Concerns raised by Enfield HSP, such as its wish to see appropriate primary care services in place and working before changes are made to services at Chase Farm Hospital, were covered in the IRP's recommendations in 2008 along with other actions that were required. They remain as relevant now as then.

Yours sincerely

Peter Barrett

Dr Peter Barrett CBE DL Chair, IRP

#### IRP

#### **APPENDIX ONE**

#### LIST OF DOCUMENTS

#### **Enfield Council Health Scrutiny Panel**

- 1 Letter of referral and attachments from Cllr Mike Rye, Enfield HSP Chair, to Secretary of State for Health, 20 February 2011 Attachments:
- 2 Letter to Chair of Co-ordination Group, NHS Enfield, from Enfield HSP Chair, 26 November 2011
- 3 Extract from UCL Partners Barnet, Enfield and Haringey Clinical Strategy Report assessing the level of support for the Strategy amongst General Practitioners
- 4 Letter to HSP Chair from BEH Clinical Strategy Senior Responsible Officer, 1 December 2010
- 5 Letter to Chief Executive, NHS London, from BEH Clinical Strategy Senior Responsible Officer, 6 December 2010
- 6 Letter to Chair and Vice Chairman, Enfield HSP, Chief executive, NHS London, 13 December 2010
- 7 Response to questions from Enfield HSP following presentation by Dr Helen Barratt, UCL partners and Prof Hilary Pickes, member of Clinical Review Team, 28 January 2011
- 8 Enfield LINk response to Barnet, Enfield and Haringey Clinical Strategy Clinical Review Panel Report, November 2010
- 9 Letters to IRP Chair from Cllr Alev Cazimoglu, Chair, Enfield Health and Wellbeing Scrutiny Panel, 19 May and 16 June 2011
- 10 Letter to IRP Chair from Cllr Doug Taylor, Leader of the Council, Enfield Council, 6 July 2011

#### NHS London

- 1 NHS London Board paper *NHS London's assurance review of Barnet, Enfield and Haringey Clinical Strategy against the four new tests for reconfiguration*
- 2 Strategic Co-ordination Group submissions
- 3 BEH Strategic Co-ordination Group meeting papers, 30 November 2010
- 4 NHS London Board paper *Quality Assurance Framework for reconfiguration Schemes*, 19 October 2010
- 5 Future of Enfield Hospitals: Report to the Secretary of State for Health submitted on 14 April 2011
- 6 Future of Enfield Hospitals: Report to the Secretary of State for Health submitted on 14 April 2011 Record of Submissions
- 7 BEH Clinical Strategy Update for IRP, 24 February 2011
- 8 NHS Comments on Enfield Council's report to the Secretary of State for Health on the Barnet, Enfield and Haringey Clinical Strategy, 23 June 2011



#### Other information received

- 1 Letter to Joint Director of Commissioning, NHS Enfield and London Borough of Enfield, from Haringey GP Commissioning Consortium, 13 April 2011
- 2 Letter to Secretary of State for Health from Chair, Haringey Council shadow Health and Wellbeing Board, undated
- 3 Letter to IRP Chair from Nick de Bois MP and David Burrowes MP, 14 June 2011
- 4 Letter to IRP Chair from Mr Kierran McGregor, Secretary, Save Chase Farm, 10 June 2011
- 5 Letter to IRP from Mr John Sturman, 9 June 2011
- 6 Emails and attachments from Mr Donald Smith, 27 June and 7 July 2011
- 7 Letter to Secretary of State for Health from Cabinet Member for Public Health, London Borough of Barnet, 22 June 2011

<b>NHS</b> London	
PROGRAMMES	

# Implementing the model of care London cancer services:

North Central London Joint Health Overview and London Borough of Camden, Islington, Barnet, Haringey and Enfield **Scrutiny Committee** 31<sup>st</sup> October 2011



- 45 clinicians working over 12 months
- Three work areas: early diagnosis; common cancers and general care; rarer cancers and specialist care
  - Patient panel to ensure strong patient voice
- Case for change: December 2009
- Model of care: August 2010
- Extensive 3-month engagement on proposals over 85 per cent of survey respondents supportive
- London GP Council has endorsed the

recommendations







- Later diagnosis has been a major factor in causing poorer relative survival rates
- There are areas of excellence in London but inequalities in access and outcomes exist
- Treatment and care should be standardised
- Specialist surgery is taking place on too many sites: common treatments are available on too few
- Comprehensive pathways should be commissioned; organisational boundaries should not be a barrier







- Improve early diagnosis by addressing public awareness, GP access to diagnostics, screening uptake rates and health inequalities
- such as chemotherapy, non-complex surgery and acute oncology. Further consolidation of surgical services for Extended local provision of common cancer services, rarer cancers into specialist centres
  - integrated systems delivering standardised pathways Providers working together in a small number of







- Working group consisting of GPs, public health consultants, diagnostic experts and patient representatives
- Aim is to identify the most effective evidence based interventions to improve early diagnosis
- selected prevention and early diagnosis as a priority The shadow London Health Improvement Board has reporting in October
  - Health and Wellbeing boards will support this process locally, recognising local population issues and promoting positive messages



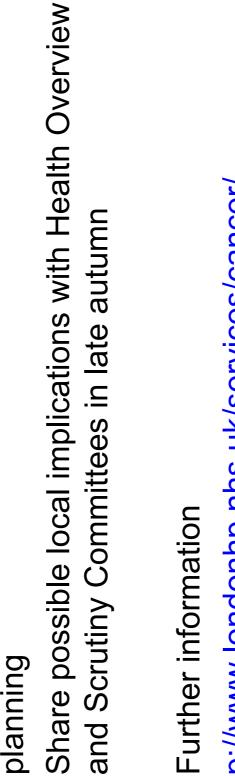


ed cancer systems
Integrated

- Groups of hospitals working together to ensure that patients experience seamless cancer care
- Integrated cancer system specification developed in partnership with cancer community
- Two proposed systems submitted system and service plans on 30<sup>th</sup> June
- 'The Crescent' and London Cancer
- Macmillan, external clinical experts and commissioners Assurance process completed involving GPs, nurses,
- Recommendations to commissioners in September







Continue to support integrated systems in their service

Next steps

Further information

http://www.londonhp.nhs.uk/services/cancer/

Further queries

cancer@londonhp.nhs.uk





This page is intentionally left blank

Agenda Item 9

#### Joint Health Overview and Scrutiny Committee (JHOSC) for North Central London Sector

#### 31 October 2011

#### Future Work Plan

#### 1. Introduction

1.1 This report outlines the work plan for future meetings of the JHOSC.

#### 14 November (Haringey)

1.2 This will be a special meeting to consider the issue of the Barnet, Enfield and Haringey Clinical Strategy.

#### 5 December (Barnet)

1.3 Items for this meeting are currently as follows:

1. Transforming Child and Adolescent Mental Health Services (CAMHS) - Inpatient Services for young people living in Barnet, Enfield & Haringey

- 2. QIPP Performance
- 3. Urgent Care
- 4. Vascular surgery
- 5. Future work plan

#### **Future Meetings:**

- 1.4 Further meetings of the Committee will take place as follows:
  - Monday 16 January Camden
  - Monday 27 February Islington
- 1.5 Agenda items for these meetings will be agreed in due course.

This page is intentionally left blank