HousingOmbudsman Service

LANDLORD PERFORMANCE REPORT

2022/2023

London Borough of Enfield

LANDLORD PERFORMANCE

April 2022 - March 2023

DATA REFRESHED: May 2023

London Borough of Enfield Landlord:

Landlord Type: Local Authority / ALMO or TMO **Landlord Homes:** 10,692

PERFORMANCE AT A GLANCE



Determinations





Findings





Maladministration Findings



Compensation

£3,408





Rate

90%

PERFORMANCE 2021-2022



Determinations



Orders Made



Compensation

£2,550

by Landlord Type: Table 1.2



Maladministration Rate

Maladministration Rate Comparison | Cases determined between April 2022 - March 2023

NATIONAL MALADMINISTRATION RATE: 55%

The landlord performed poorly compared to similar landlords by size and type.

National Mal Rate by Landlord Size: Table 1.1

59%

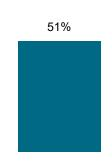
Less than 1.000



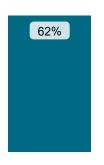
and 10.000 units

55%

More than 10.000



Housing Association



Local Authority / ALMO or TMO



Other

Housing Ombudsman Service

LANDLORD PERFORMANCE

DATA REFRESHED: May 2023

London Borough of Enfield

Findings Comparison | Cases determined between April 2022 - March 2023

National Performance by Landlord Size: Table 2.1

Outcome	Less than 1,000 units	Between 1,000 and 10,000 units	More than 10,000 units	Total
Severe Maladministration	5%	2%	3%	3%
Maladministration	29%	21%	27%	26%
Service failure	19%	25%	22%	23%
Mediation	0%	1%	2%	2%
Redress	8%	12%	17%	16%
No maladministration	30%	34%	23%	25%
Outside Jurisdiction	9%	6%	5%	5%
Withdrawn	0%	0%	0%	0%

London Borough of Enfield					
Outcome % Findings					
Severe Maladministration	0%				
Maladministration	70%				
Service failure	20%				
Mediation	10%				
Redress	0%				
No maladministration	0%				
Outside Jurisdiction	0%				
Withdrawn	0%				

National Performance by Landlord Type: Table 2.2

Outcome	Housing Association	Local Authority / ALMO or TMO	Other	Total
Severe Maladministration	2%	4%	6%	3%
Maladministration	24%	30%	35%	26%
Service failure	22%	24%	26%	23%
Mediation	2%	1%	3%	2%
Redress	20%	9%	3%	16%
No maladministration	25%	26%	23%	25%
Outside Jurisdiction	5%	6%	3%	6%
Withdrawn	0%	0%	0%	0%

Outcome	% Findings
Severe Maladministration	0%
Maladministration	70%
Service failure	20%
Mediation	10%
Redress	0%
No maladministration	0%
Outside Jurisdiction	0%
Withdrawn	0%

Landlord Findings by Category | Cases determined between April 2022 - March 2023 Table 2.3

Category	Severe Maladministration	Maladministration	Service failure	Mediation	Redress	No maladministration	Outside Jurisdiction	Withdrawn	Total ▼
Property Condition	0	2	2	1	0	0	0	0	5
Complaints Handling	0	4	0	0	0	0	0	0	4
Anti-Social Behaviour	0	1	0	0	0	0	0	0	1
Total	0	7	2	1	0	0	0	0	10

Page 2 Housing Ombudsman

Housing Ombudsman Service

LANDLORD PERFORMANCE

DATA REFRESHED: May 2023

London Borough of Enfield

Findings by Category Comparison | Cases determined between April 2022 - March 2023

p Categories for	London Borough of Enfield Table						
Category	# Landlord Findings	% Landlord Maladministration	% National Maladministration				
Property Condition	5	80%	54%				
Complaints Handling	4	100%	76%				
Anti-Social Behaviour	1	100%	41%				

National Maladministration Rate by Landlord Size: Table 3.2

Category	Less than 1,000 units	Between 1,000 and 10,000 units	More than 10,000 units	% Landlord Maladministration
Anti-Social Behaviour	33%	38%	41%	100%
Complaints Handling	96%	75%	76%	100%
Property Condition	48%	54%	54%	80%

National Maladministration Rate by Landlord Type: Table 3.3

Category	Housing Association	Local Authority / ALMO or TMO	Other	% Landlord Maladministration
Anti-Social Behaviour	39%	43%	0%	100%
Complaints Handling	71%	87%	100%	100%
Property Condition	50%	64%	63%	80%

Findings by Sub-Category | Cases Determined between April 2022 - March 2023 Table 3.4

Highlighted Service Delivery Sub-Categories only:

Sub-Category	Severe Maladministration	Maladministration	Service failure	Mediation	Redress	No maladministration	Outside Jurisdiction	Withdrawn	Total ▼
Responsive repairs - general	0	1	1	1	0	0	0	0	3
Responsive repairs – leaks / damp / mould	0	1	1	0	0	0	0	0	2
Total	0	2	2	1	0	0	0	0	5

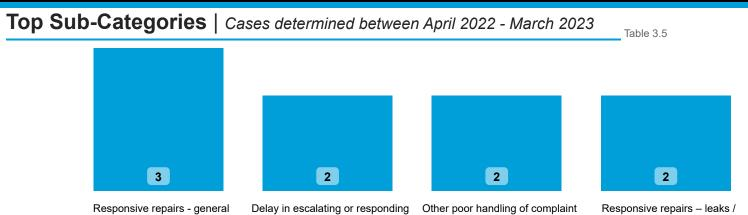
Page 3 Housing Ombudsman

LANDLORD PERFORMANCE

DATA REFRESHED: May 2023

damp / mould

London Borough of Enfield



Orders Made by Type | Orders on cases determined between April 2022 - March 2023



Order Compliance | Order target dates between April 2022 - March 2023

Order	Within 3 Months				
Complete?	Count	%			
Complied	11	100%			
Total	11	100%			

Compensation Ordered | Cases Determined between April 2022 - March 2023 ____ Table 5.1

